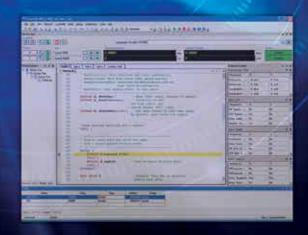
# Integrated Motion and Machine Control Solutions









THE HAR

# Aerotech's Advanced Automation Technologies: 46 years in the making... and going strong...





- Controls
- Software
- Amplifiers
- Motors
- PLC
- Fieldbus
- I/O
- Vision
- Peripherals
- Robotics
- Data Acquisition

#### WORLD HEADQUARTERS

Aerotech, Inc. 101 Zeta Drive, Pittsburgh, PA 15238 Ph: 412-963-7470 Email: sales@aerotech.com

Aerotech United Kingdom The Old Brick Kiln, Ramsdell, Tadley Hampshire RG26 5PR, UK Ph: +44 (0)1256 855055 Email: sales@aerotech.co.uk

Aerotech Germany Gustav-Weißkopf-Str. 18, 90768 Fürth, Germany Ph: +49 (0)911 967 9370 Email: sales@aerotechgmbh.de

Aerotech Japan WBG Marive East 22F, 2-6-1 Nakase Mihama Ward, Chiba, Japan 261-7122 Ph: +81 (0)50 5830 6821 Email: sales@aerotechkk.co.jp

Aerotech China Room 101, No. 28 Building, Tianlin Road 140 Xuhui District, Shanghai, China 200234 Ph: +86 (21) 6126 1058 Email: sales@aerotech.com

Aerotech Taiwan 5F, No 32, Aly 18, Lane 478, Ruiguang Rd Neihu District, Taipei City, 114, Taiwan R.O.C. Ph: +886 (0)2 8751 6690 Email: sales@aerotech.tw

Aerotech France 28300 Coltainville, France Ph: +33 2 37 21 87 65 Email: cmonnier@aerotech.com

Aerotech Italy 20089 Rozzano (MI), Italy Ph: +39 02 94759294

Copyright © 2017, Aerotech, Inc. Information in this brochure is subject to change without notice.

#### Introduction

4 Aerotech Integrated Motion and Machine Control

#### Motion Composer Software

7 Setup and Configuration

- 9 Advanced Diagnostic and Tuning Capabilities
- 15 Integrated Development Environment and .NET
- 18 Integrated Automation: MotionPAC PLC and Motion
- 32 Operator Interface
- 33 Software Architecture

#### **Controller Architecture**

- 34 Automation 3200 Digital Automation Platform
- 36 Ensemble Stand-Alone Multi-Axis Controller
- 38 Soloist Stand-Alone Single-Axis Controller
- 40 Controller and Drive Technology

#### **Controller Features**

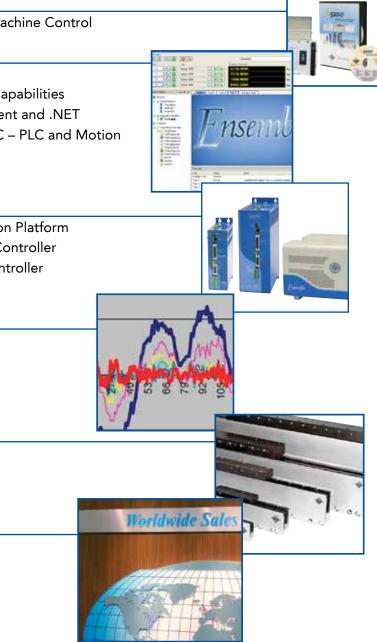
- 48 Standard Control Capabilities
- 52 Advanced Control Capabilities
- 65 Fieldbus and Networking
- 66 Hexapod and Piezo Controls

#### Quick Reference

- 68 Controller Comparison Chart
- 72 Hardware Comparison Chart
- 74 Servomotors

#### **Corporate Overview**

- 81 Markets and Industries
- 88 Worldwide Training and Support
- 89 ISO Certification
- 90 Aerotech at a Glance



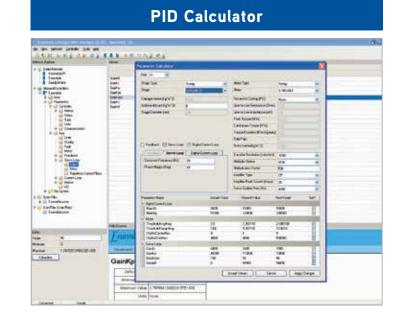
## **Configure Your Automation Solution with Aerotech**

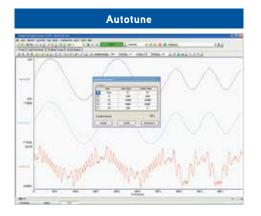
## Common Software Platform: Tools, Powerful Programming Environment, Calculators, Diagnostics

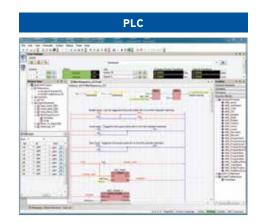
## Aerotech Integrated Motion and Machine Control

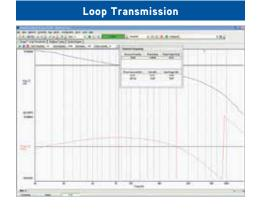
- High performance
- Easy to use
- Flexible
- Scalable
- Networked
- Lowest cost of ownership
- Advanced control technology
- Controls servo, piezo, voice coil, and stepper motor

Ensemble IDE (2.00) - Aerotech, Inc.					×
H EILY	on themal Controlle Build Daw	Cing talks Inde Help			
C Miles		the Bonroson at a gala	SAUDEROPH	111.0	
ter Planess			and the state of the		
COLUMN DEP 14					100
	510 01 <u>0</u>	Ground		(1)	2
Cemi	14		While Forward	Tartes	
<u> </u>	SIQ Ant 255 U.(+)	• • • • • • • • • • • • • • • • • • •	60000 do	a Conner	
7441	Sent Boby Sent Bobertel		Dag with D opini	- 1	
Lastante	ALACE		Contentions 4/6		6.78
	PERIOD LA	2011 C	P1164007	(M	. 1
10	The Design of street, 5 and bottlet	. 65	dest games adole and real and	eth meg	3*
100	the negative store is an entering	and a second second second	Display to it is dealers.	at bes	
12	SnupCunteFeatur - 4000.0 / 2000		Chievery Assessed	10.048.04	
12		pag gyveration to A	And De-	1	
20		Indict and parameters	(BUANNY	116	-
24	1 bet we the ofth parkieters.	Contractor and the second	Bill & Sent Linit		-17
22	REDACH Z, Georgenheuter, 3	* 1 - Assiziate inc	Sal, 9 Same bornh		-
	STREET, SALES STREET, STREET, STR	T totali picture.	Rail, X James Lawal		1
48.	and a stand stand stand stand stand	* playing celesions			
뷶	* Reduct the write-	The second s	Auss Felin		8 X
120	TRANS W		prighting	2001	-5
29			Of Sydenace Syath Artiste		1
20	· Eachie genilog.		OF LEARNING LABOR AND	14	÷
24	TEAR 4		Inscitting Party	24	- 5
141	CHARLES I MADE TO DESIGN	ale.	Anto Ratio		
24		Vision and a second second	Frantr	1.0	-
32	" This is an annuls of contract	Law putting in the set an of the	PR-addressive	West	1
14	NOCE2NC 120020 720000	1	Oth Langehautt upon		18
			Amr Babbro	Yes.	-61









## Develop your own applications with .NET, C#, VB.NET, C, LabVIEW,<sup>®</sup> Tango, AeroBasic<sup>™</sup> or PLC languages

### **Award-Winning Controllers**



### Automation 3200

- PC-based
- 1 to 32 axes of coordinated motion
- Up to 32 tasks
- RS-274 (G-code)
- Advanced features for demanding applications
- PWM or linear drives (up to 150 A)
- Scanner control for marking
- Tightly integrated laser functionality
- Retro-fit package for old controls
- Integrated PLC and Motion MotionPAC



#### Ensemble™

- Stand-alone
- 1 to 10 axis controller
- Up to 4 tasks
- Versatile, cost-effective, coordinated motion
- PWM or linear drives (10-150 A peak)
- Drives brushless, linear, rotary, DC brush or stepper motors
- Desktop, rack mount or panel mount



### Soloist™

- Stand-alone
- Network up to 1024 single axes
- Up to 4 tasks
- Elegant, economical, versatile controller
- PWM or linear drives (10-150 A peak)
- Drives brushless, linear, rotary, DC brush or stepper motors



### **Piezo Controls**

- Network up to 32
- Coordinated motion with servo and stepper motor stages
- Available in desktop or rackmount configuration
- Powered by Automation 3200 motion controller


## **Configure Your Automation Solution with Aerotech**




## **Fieldbus and Network Connectivity**

- EtherNet/IP<sup>™</sup>
- PROFINET
- Modbus®/TCP
- RS-232

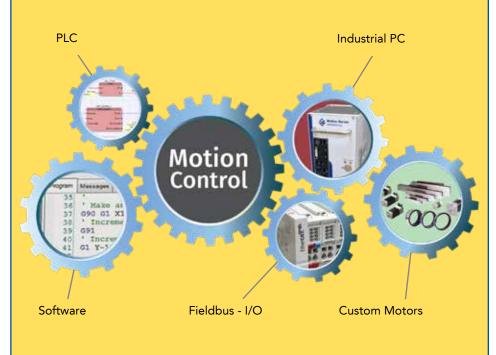
- EtherCAT<sup>™</sup>
- Ethernet TCP/IP
- USB
- GPIB





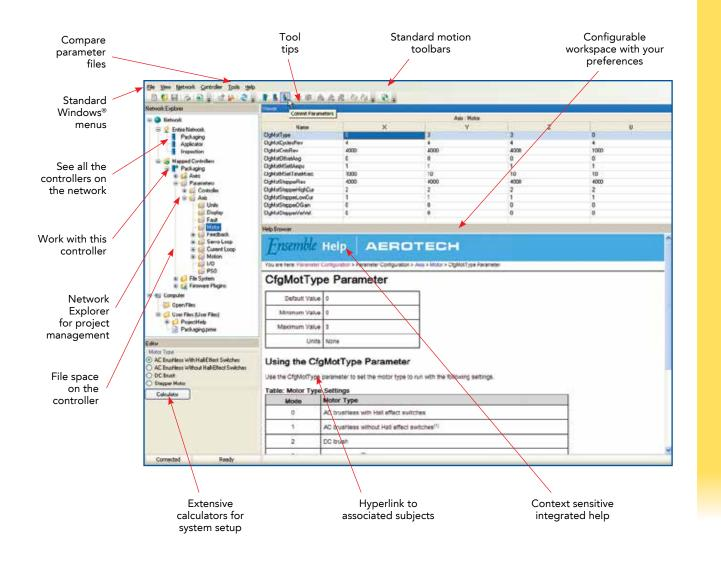


## **Custom Controls, Drives and Motors**



## Scalable Automation Control Software for Simple Applications and the Power User

## **Integrated Configuration Manager for Easy Setup**



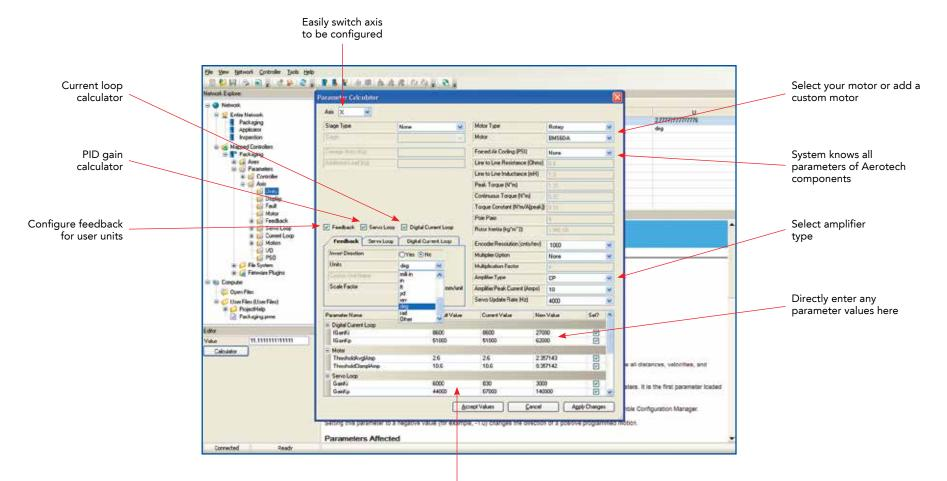
## Motion Composer: Use the same Aerotech software with the A3200, Ensemble, or Soloist

- Configuration Manager to organize your applications
- Calculators for quick and easy setup
- Extensive diagnostics for commissioning
- Integrated Development Environment for fast development
- Data Acquisition and Analysis Tools for increasing performance
- Fully compliant .NET 2.0 shortens the development cycle

## Scalable Automation Control Software for Simple Applications and the Power User

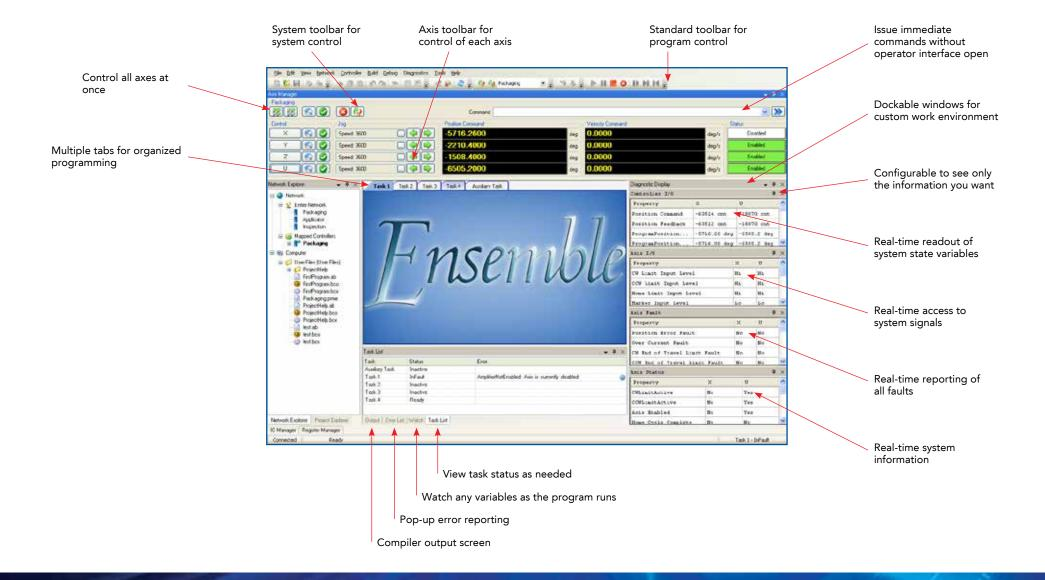
## **Calculators for Quick and Easy Setup**

TIT



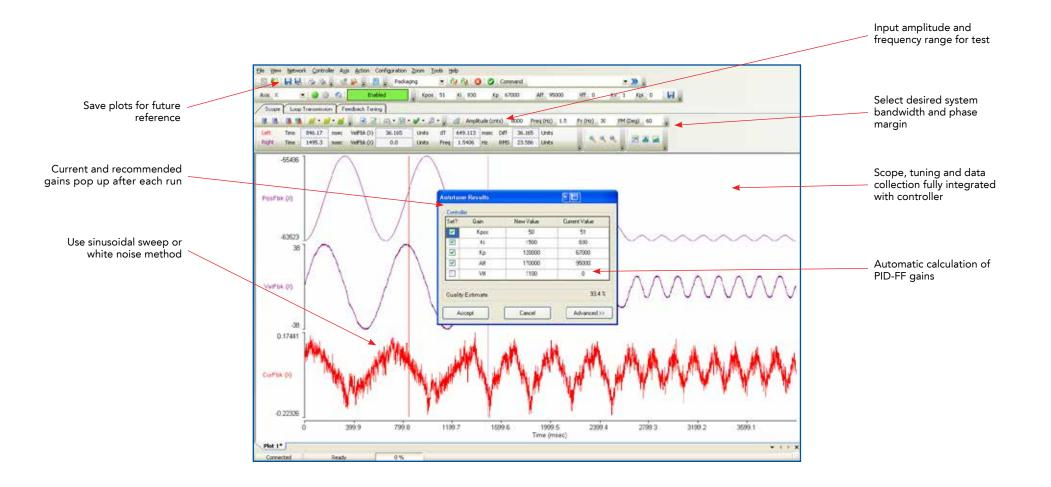
Summary of default, current and new values for all parameters

# **Extensive Diagnostics for all System Signals and Variables Shorten Debug and Startup Time**

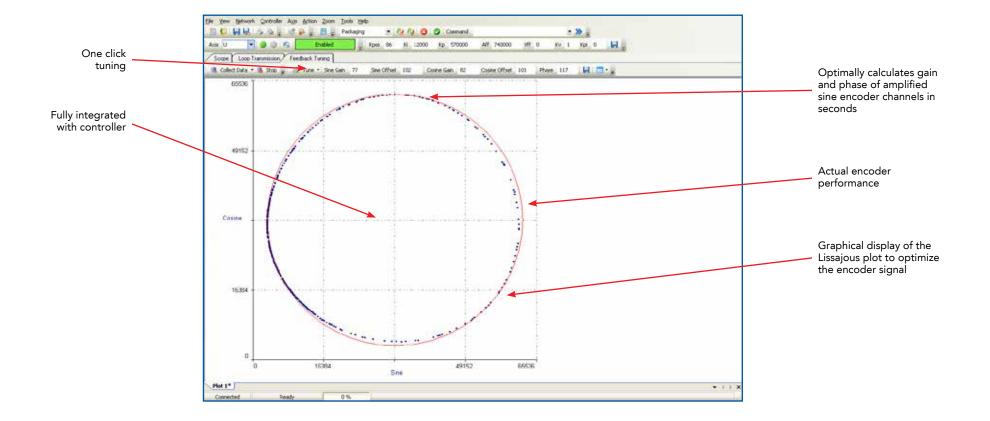


## Scalable Automation Control Software for Simple Applications and the Power User

Advanced Diagnostic and Tuning Capabilities Minimize Startup Time and Allow Easy Optimization of Motion

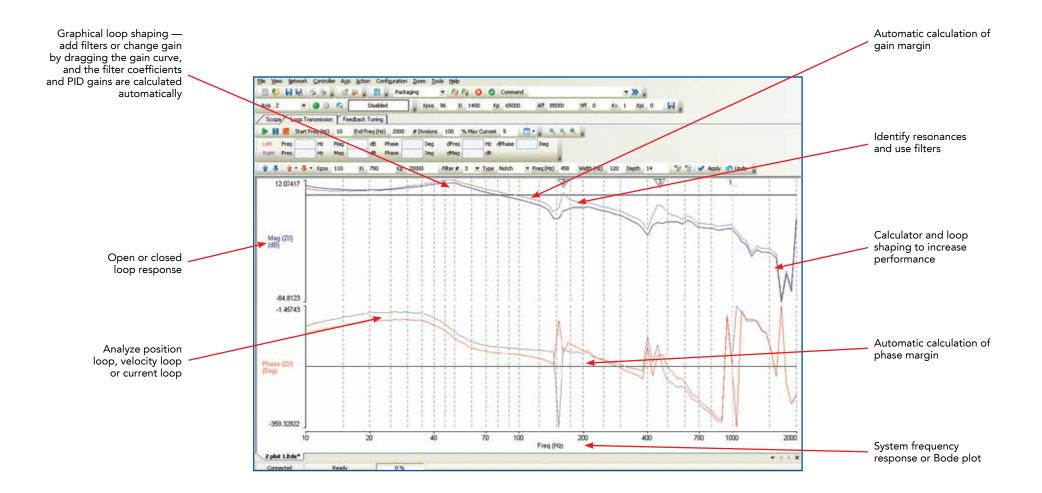


# Use Encoder Tuning Tool to Increase System Accuracy

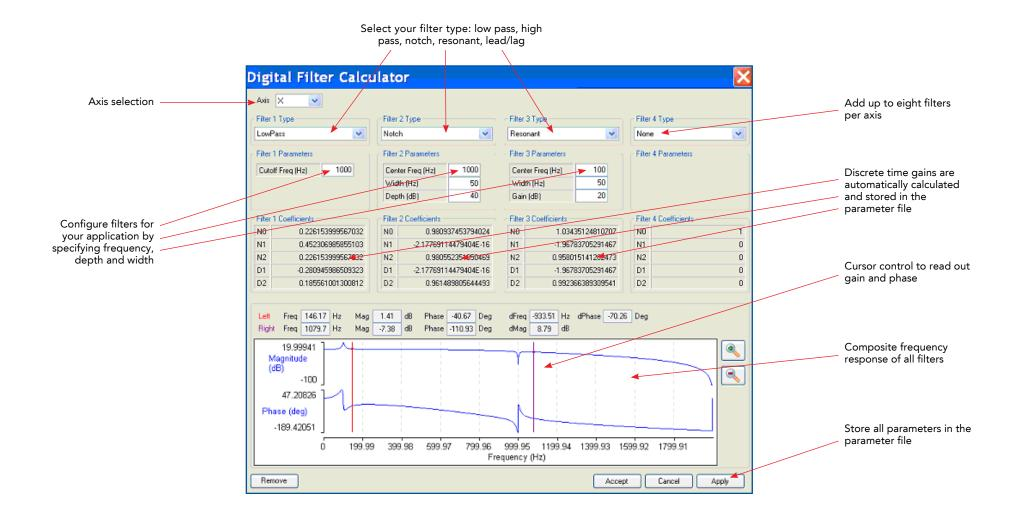


## Scalable Automation Control Software for Simple Applications and the Power User

## Loop Transmission is a Tuning and Diagnostic Utility that Greatly Enhances System Performance



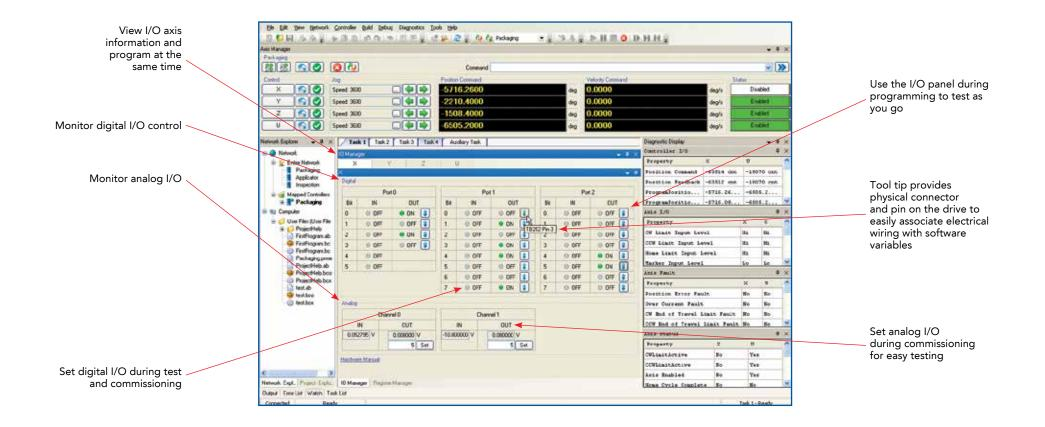
## Fully Integrated Digital Filter Calculator Makes Performance Enhancements Easy



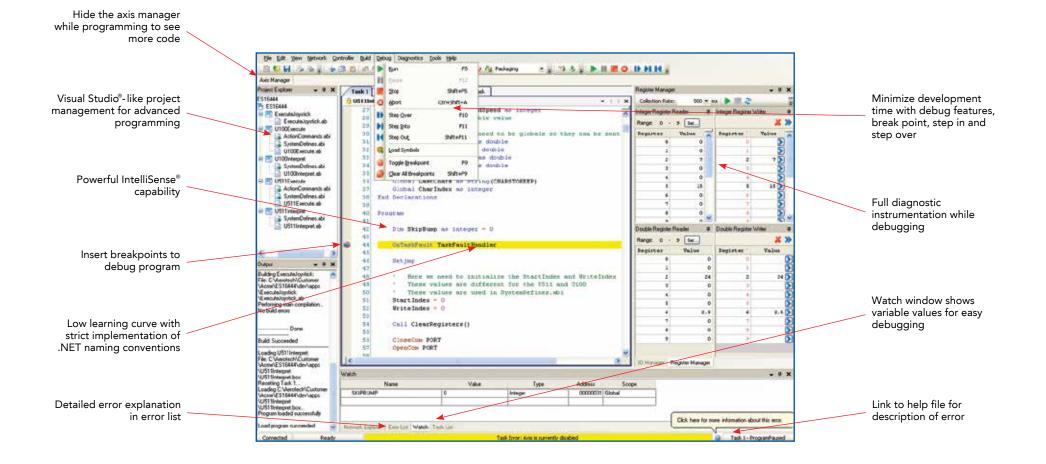
## Scalable Automation Control Software for Simple Applications and the Power User

## Integrated I/O Panel for Debug, Commissioning or Operations

7///

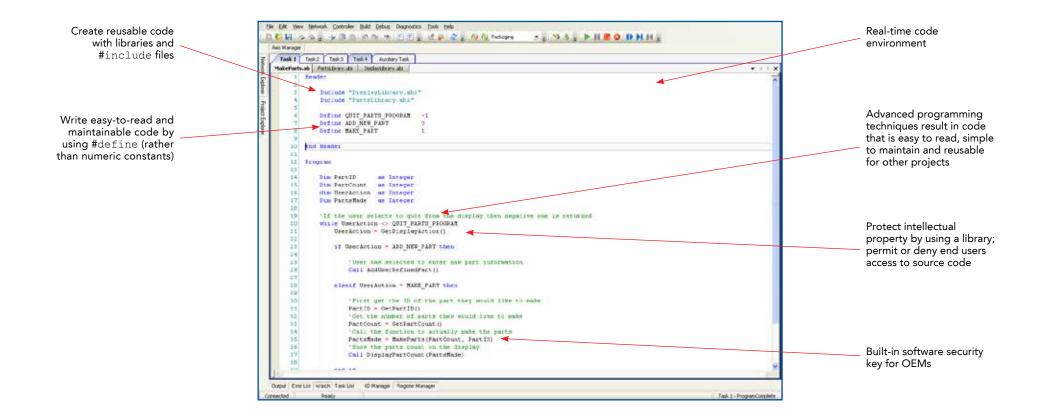


## Integrated Development Environment Shortens Development Time

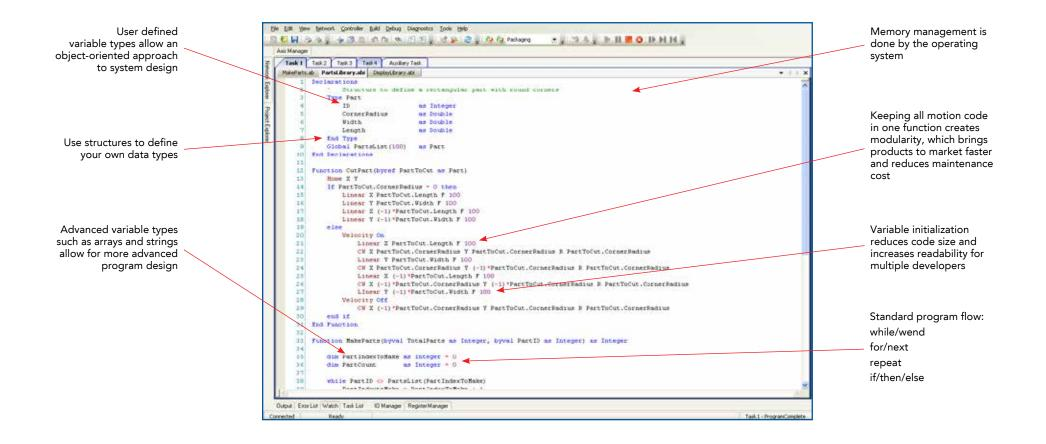


## Scalable Automation Control Software for Simple Applications and the Power User

# Create Reusable Modules with AeroBasic<sup>™</sup>



# Create Easy to Maintain Code with AeroBasic<sup>™</sup>

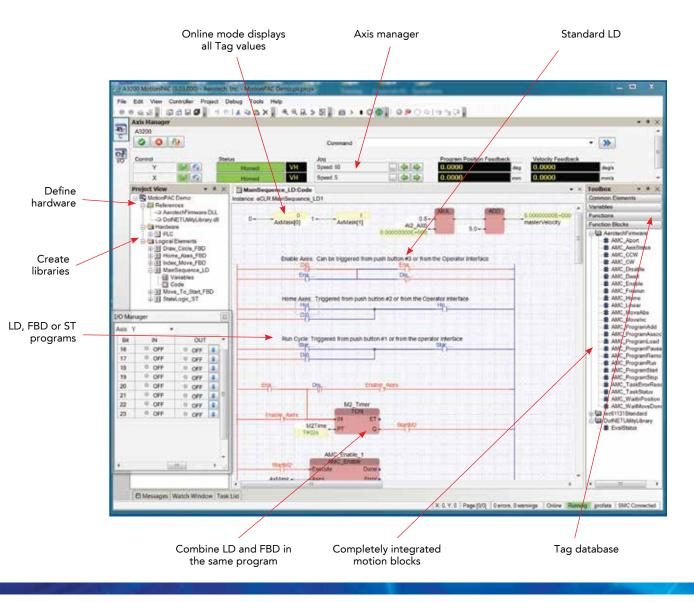


# Integrated Automation: MotionPAC

## Program in IEC 61131-3: LD, FBD, ST

 30% to 50% reduction in development time

- Highperformance motion fully integrated with standard PLC environment
- Easy-to-use diagnostics and tools
- Standards & Flexibility: IEC 61131-3, .NET, PLCopen, PC-based



# Integrated Automation: MotionPAC – PLC and Motion



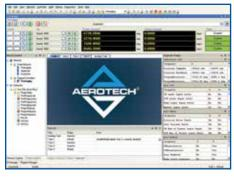
#### HMI

- Program selection and run
- Jog panel
- Machine control
- Customizable buttons
- Axis manager



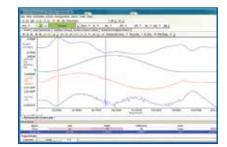
### **MotionPAC**

- IEC 61131-3
- PLCopen
- Aerotech motion blocks
- Axis manager
- Extensive development & debug environment
- Simulate program



### **Motion Composer**

- Axis manager
- Low-level motion diagnostics
- Motion programming
- Advanced control algorithms



#### Scope

- Signal capture & analysis
- Autotuning
- Loop transmission
- Encoder tuning
- Advanced controls



### Beckhoff Wago

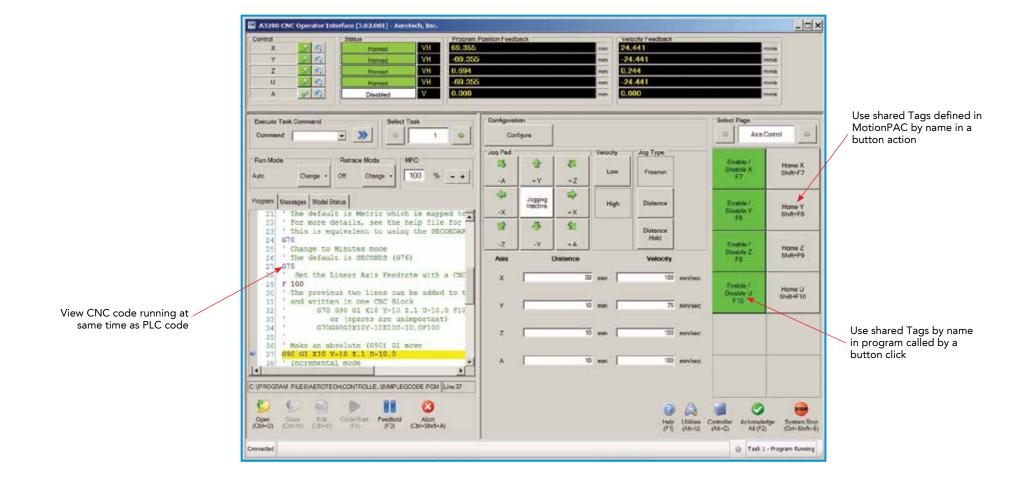
- Data acquisition synchronized with motion & PLC
- High-speed registration
- Position Synchronized Output
- Machine interlocks
- Fieldbus I/O



### **Central Machine Tag Database**

- Tags available in all applications by name
- Define both local or global machine Tags
- Define Tags in I/O definition, ST, LD, FBD or motion program

# Use Tags in Operator Interface by Name



7/17

## Standard PLC Functions: IEC 61131-3

#### Ladder Diagram

• VALUE

7777

- TRUE
- FALSE
- COMMENT
- CONNECTOR
- JUMP
- LABEL
- RETURN
- CONTACT (NO, NC)
- COIL
- LEFT POWERRAIL
- RIGHT POWERRAIL

#### **Function Blocks**

- CTD
- CTU
- CTUD
- F\_TRIG
- R\_TRIG
- RS
- SR
- TOF
- TOF\_R
- TON
- TON\_R
- TP
- TP\_R

#### Motion Blocks (Partial List)

- MoveAbsolute
- MoveRelative
- MoveSuperimposed
- MoveVelocity
- Home
- Stop
- PositionProfile
- MoveContinuous
- Halt
- CamIn/CamOut
- CamTableSelect
- GearInPos
- GearIn/GearOut
- Phasing

# Administrative Motion Blocks (Partial List)

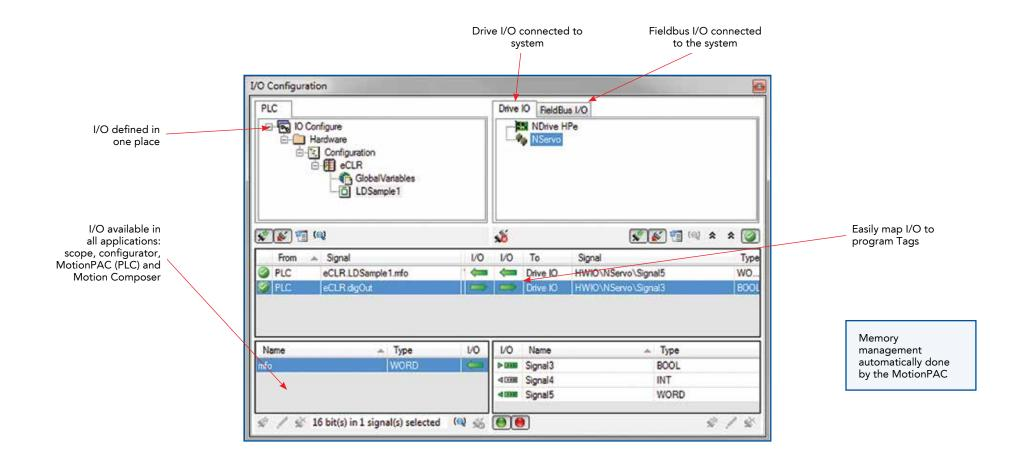
- ReadStatus
- ReadAxisError
- ReadParameter
- WriteParameter
- ReadActualPosition
- AbortTrigger
- ReadDigitalInput
- ReadDigitalOutput
- WriteDigitalOutput
- SetPosition

#### **Functions (Partial List)**

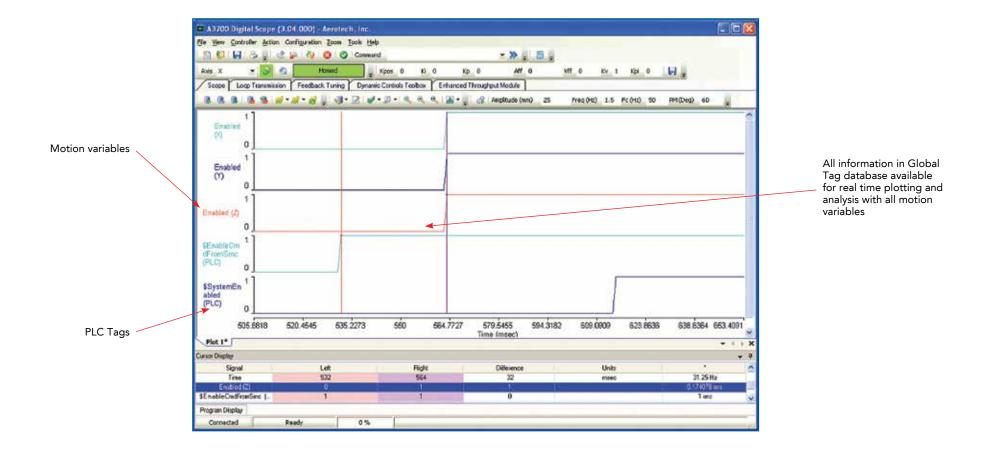
- ABS
- ACOS
- B\_BCD\_TO\_DINT
- B\_BCD\_TO\_INT
- DELETE
- DINT\_TO\_BOOL
- EXP
- EXPT
- FIND
- GE
- GE\_STRING
- INT\_TO\_BOOL
- INT \_TO\_BYTE
- INT \_TO\_DINT
- INT \_TO\_DWORD
- LE
- LE\_STRING
- LEFT
- LEN
- MULTIME
- NE
- OR
- REAL\_TO\_BOOL
- SEL\_TO\_BOOL
- SEL\_TO\_BYTE
- TRUNC \_SINT
- UDINT\_TO\_BOOL

# One I/O and Data Dictionary for the Machine

## Integrated Development Environment Shortens Development Time



# Use Scope to Plot Any Motion, PLC, I/O, Variable or Tag

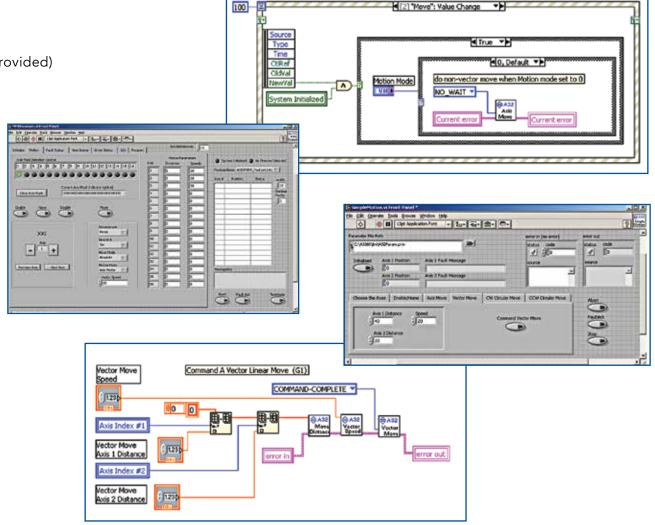


## SDK: Software Development Kit

## Use the Aerotech standard GUI... ...or build a custom interface for your application

- Easy to use
- Faster development
- Lower maintenance cost

- C#
- VB.NET<sup>®</sup>
- Managed C++
- LabVIEW<sup>®</sup> (VIs provided)
- C Library
  - EPICS



## .NET Library

- High-end motion with a custom GUI
- Use the best language for the application
- Fully functional libraries for each language

All Aerotech applications are written using the .NET library. Aerotech provides customers with the same tools used at Aerotech.

### TAKE ADVANTAGE OF:

#### .NET Framework 2.0

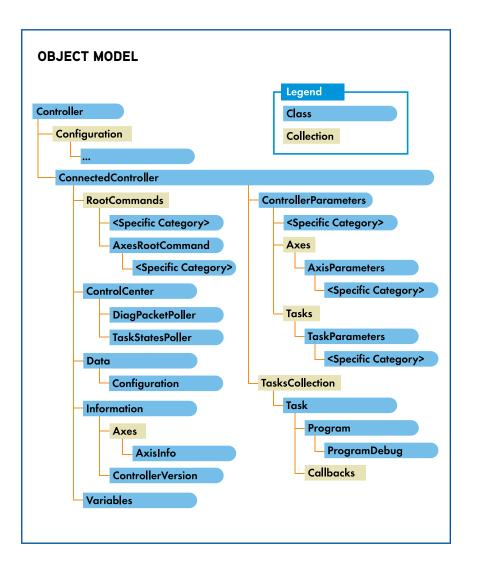
- Generics
- Enumerations
- Indexers
- Events
- Exceptions

### **Object Model**

- Well-organized structure with two main classes: network and controllers
- Common features are higher in the hierarchy
- Minimal code required to accomplish the task at hand

#### **Libraries Include:**

- Initialization functions
- Global data functions
- Motion functions
- Error handling
- Status and position functions
- Analog and digital I/O functions
- Parameter functions
- Run CNC program functions
- Utility functions
- Get and set variable functions

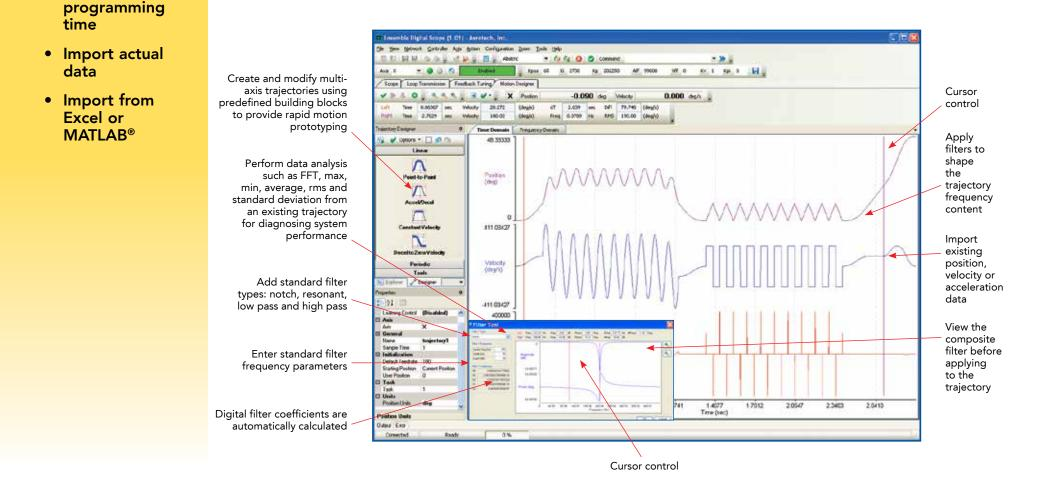


## Motion Designer: Graphical Trajectory Generation and Data Analysis

#### **Applications**

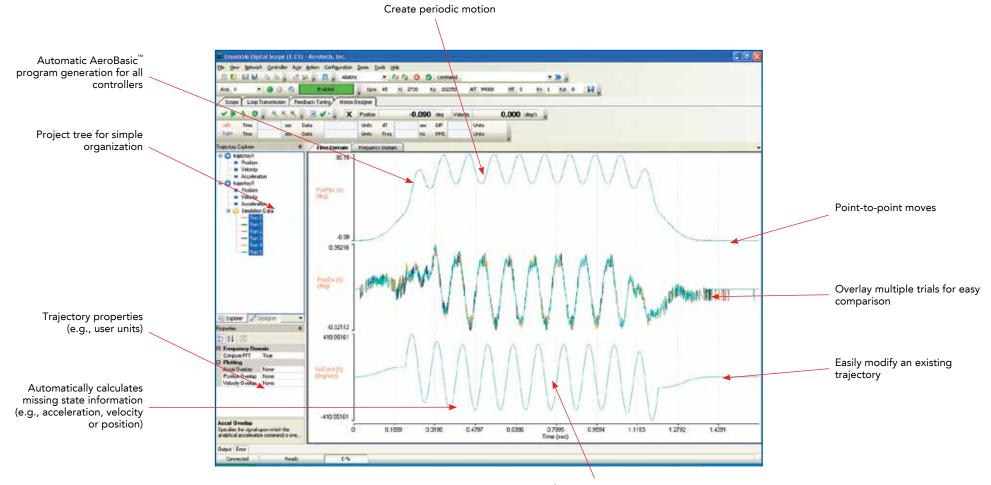
- Dynamic environment simulation
- Sensor or component testing

- Gyros or accelerometers; tracking or beam-steering gimbals
- Crash sensors and roll-over sensors



26 Integrated Motion and Machine Control Solutions

Minimize



7777

Rapid motion programming

# Motion Simulator – GUI

- Operate 1,2,3 axis motion simulators
- Frequency response mode allows input sine sweep and UUT performance tests on customer device
- Harmonic Cancellation optimizes motion position errors generated by sinusoidal motion

## Aerotech Motion Simulator – The Integrated, Easy to Use, Graphical Trajectory Generation, Data Analysis and Enhanced Machine Performance Toolkit

Aerotech's Motion Simulator software is an easy-to-use Windows®-based program for creating simple and advanced motion stimuli for testing and calibrating inertial sensors and systems. The Aerotech Motion Simulator software includes all controls for manually or automatically running 1-3 axis motion simulations. The GUI provides a user interface and programming environment that requires no third-party development software.

#### **Key Features:**

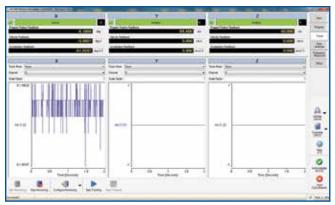
- User-friendly Windows®-based graphical user interface
- Trajectory tracking from Ethernet, analog or Windows® program inputs
- Iterative Learning minimizes position error
- Overlap multiple runs of a trajectory to easily see how program changes modify the motion
- Perform data analysis such as FFT, max, min, average, rms and standard deviation from an existing trajectory for diagnosing system performance
- Data input file formats include Excel, CSV or MATLAB<sup>®</sup>; Motion Simulator can calculate the missing state variables



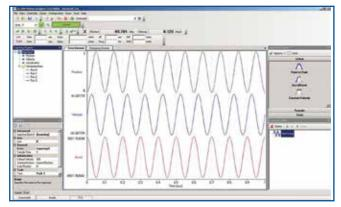
Main Screen



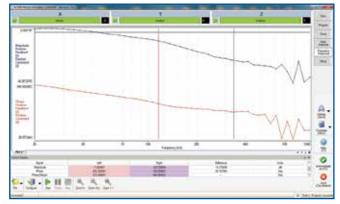
Program



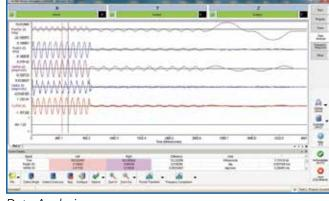
Track screen allows external signal selection for tracking



Motion Designer



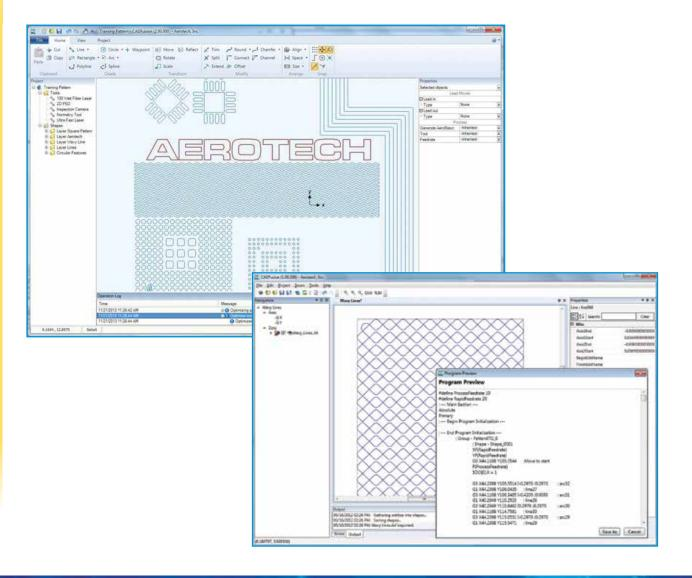
Frequency Response



Data Analysis

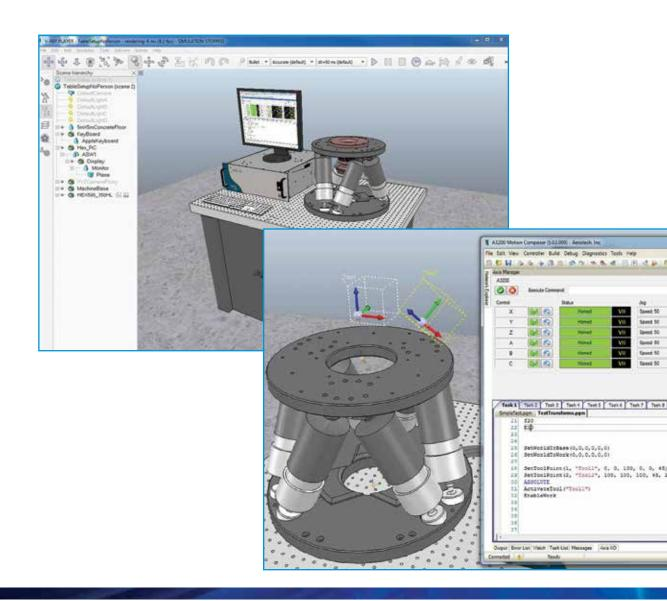
## **Generate Motion Programs Directly From Your CAD Drawing**

- Easily imports vector-based drawing files and produces G-code motion programs
- Interactive canvas allows easy editing and creation of new shapes and text
- Automatic and manual shape re-ordering options allow for optimal tool and processing paths
- Export to RS-274D G-code format
- Allows user-defined initialization, process shutdown, and shuttering commands (tool on/ off)
- Offers seamless use of Aerotech's powerful controller features such as PSO (Position Synchronized Output)



# Simulation API


## **Open Simulation Environment**



- Support for Coppelia Robotics virtual robot experimentation platform (V-REP)
- Full system modeling capability
- Visualization and selection of coordinate systems for multi-DOF systems like hexapods
- Pre-configured models connect directly to Aerotech's A3200 motion controller
- Import custom objects as 3D mesh files
- Supports collision detection between all elements in the environment
- Control grippers and vacuum pickup devices with Aerotech I/O

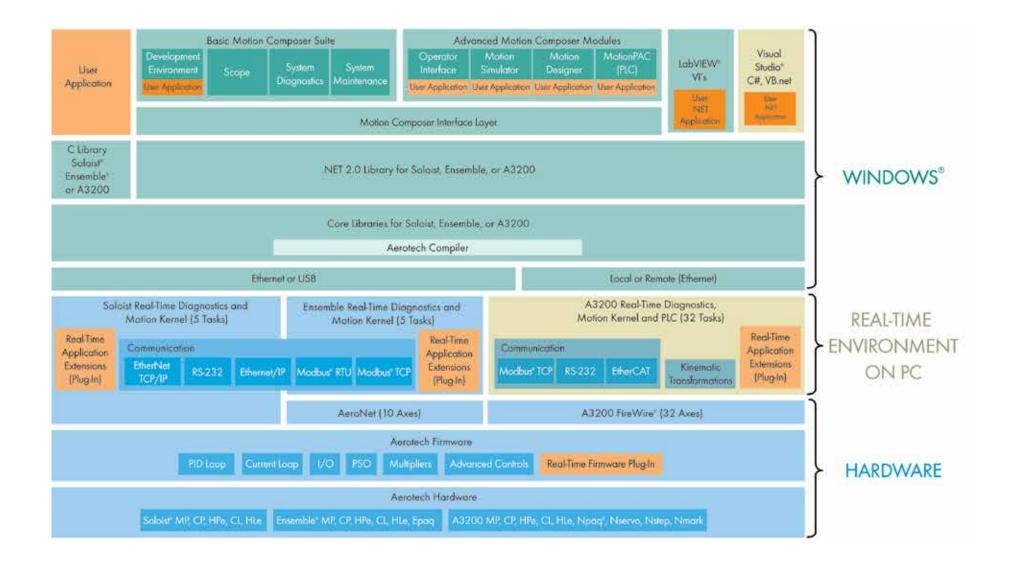
## **Configurable Operator Interface**

- Use the Aerotech Operator Interface (OI) for fast deployment
- Customize the OI to suit the application
- User customizable buttons that can execute standard G-code and AeroBasic<sup>™</sup>



## Advanced Software Architecture

## Layered for flexibility • Customizable at many layers • Most cost-effective solution



**AEROTECH** www.aerotech.com 33

# **Digital Automation Platform**

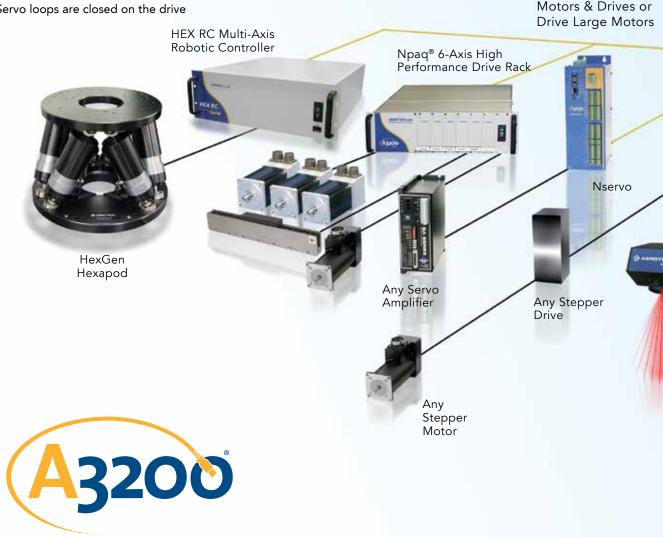


## **Digital Automation** Platform

- Higher throughput due to high performance control, network and high-power drives
- Higher accuracy and repeatability due to all digital drives and advanced servo algorithms
- Faster startup and changeover results from fully integrated motion platform, easy-to-use setup tools and extensive diagnostics
- Lower startup and life-cycle cost due to less components and reduced engineering
- Higher reliability due to fewer components
- Simplified integration

### **Distributed Motion Control**

- Motion trajectory generation and synchronization are centralized at the PC.
- Motion execution is decentralized at the drives
- A3200 operates on any standard desktop or industrial PC
- Servo loops are closed on the drive



Use Nservo to

**Retrofit Existing** 



# Stand-Alone Multi-Axis Automation Controller

Fnsemble

Stand-Alone Multi-Axis Automation Controller

- Easy to use
- Powerful architecture
- Distributed control
- Network ready




## Software, Controls, Drives and I/O... All in One Package

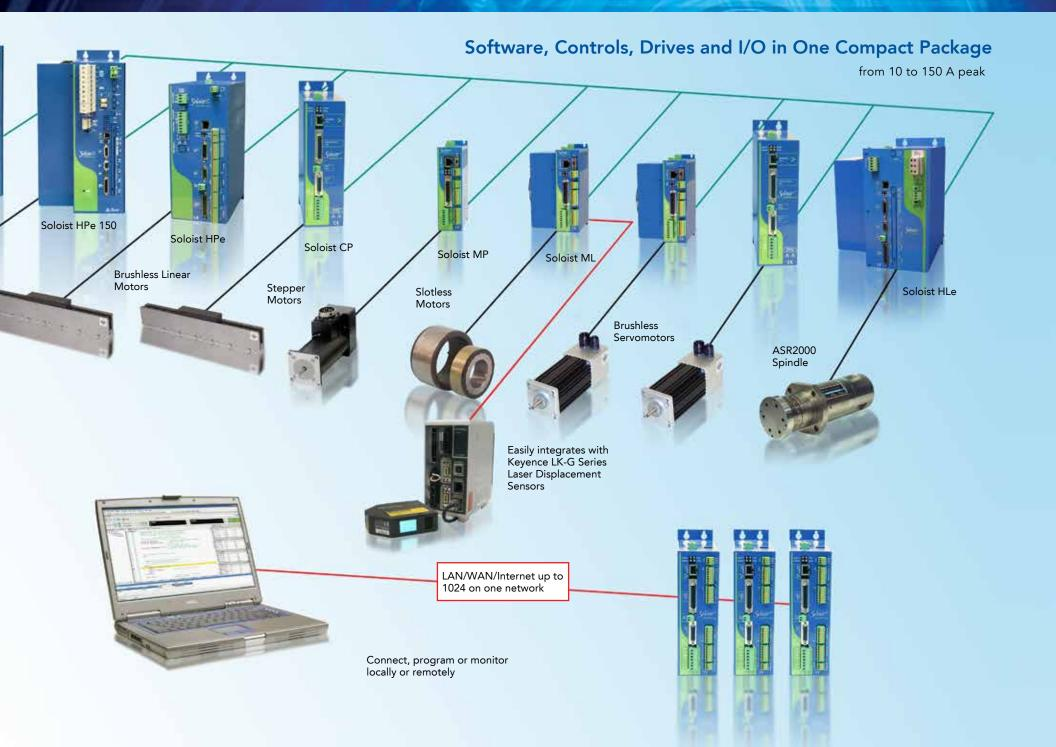


## Stand-Alone Single-Axis Automation Controller

Stand-Alone Single-Axis Automation Controller

- Easy to use
- Scalable
- Ethernet/USB connectivity

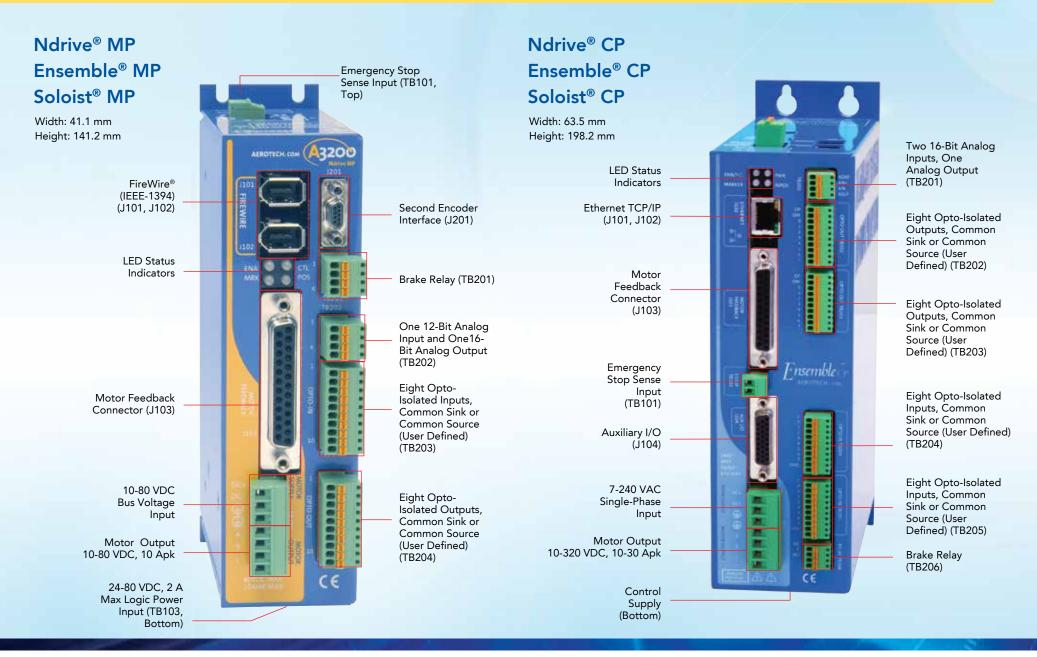


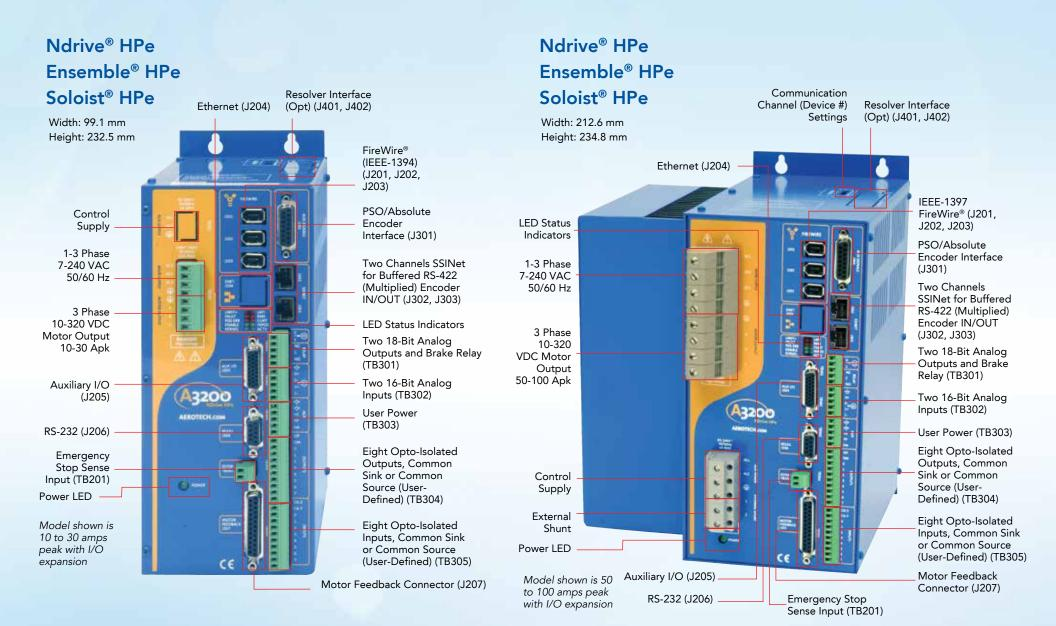


## **Controller and Drive Technology**

7/17

MP for OEMs lowers costs • CP solutions for less integration work • HPe for the highest performance solution





## **Controller and Drive Technology**

## Linear Drive Advantages

- Ultra-smooth motion during reversals
- Superior in-position stability
- Integrated with controls
- No switching noise
- No dead band
- Low EMI

## **Applications**

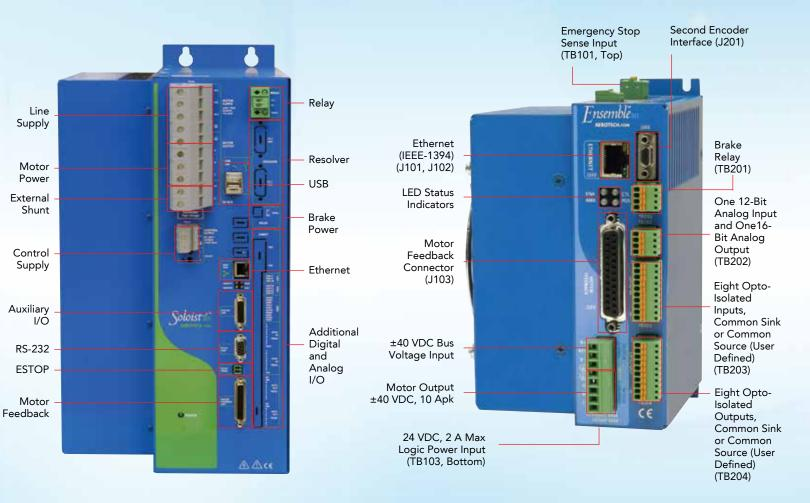
- Nondestructive testing
- Stencil cutting
- Any small move, or sinusoidal movements
- Very slow velocity applications
- Stent manufacturing
- Target tracking
- Piezo stages

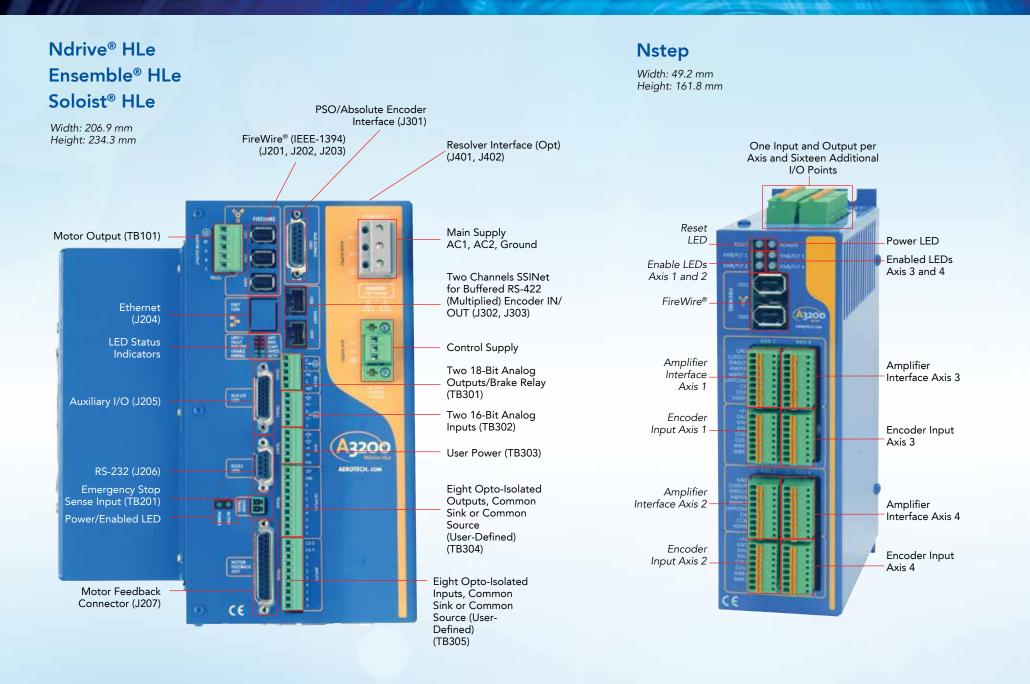
## Ndrive<sup>®</sup> HPe150 Ensemble<sup>®</sup> HPe150 Soloist<sup>®</sup> HPe150

Width: 229.7 mm Height: 406.1 mm

## Ndrive<sup>®</sup> ML Ensemble<sup>®</sup> ML Soloist<sup>®</sup> ML

Width: 41.1 mm Height: 141.2 mm






## **Controller and Drive Technology**

7///

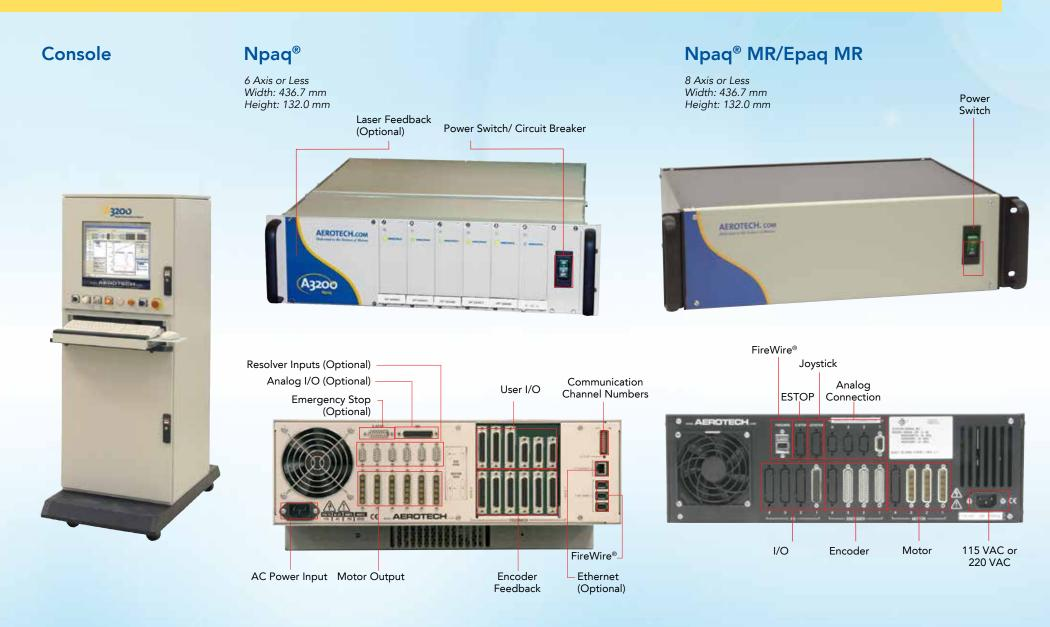





7777

## **Controller and Drive Technology**

## Npaq® and Epaq Rack Mount or Desktop Solutions in One Box Minimize Wiring






7777

#### Ensemble<sup>®</sup> LAB

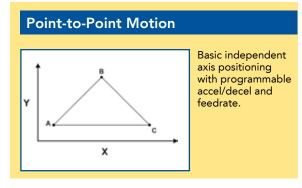
4 Axis or Less Width: 370.2 mm Height: 98.4 mm



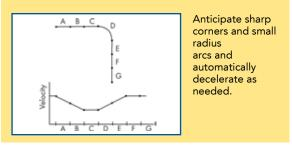
ESTOP Ethernet

## **Standard Control Capabilities**

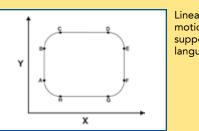
Aerotech controllers offer the broadest array of programming interfaces and core motion capabilities of any automation system available today. Aerotech controllers have the programming flexibility and capability to meet the requirements of the most demanding motion applications of OEMs and end-users alike.



#### Acceleration Limiting

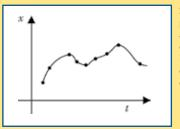


#### **Coordinated Motion**



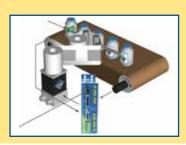
#### Linear and circular motions are supported in all languages.

#### Arbitrary Path Generation (PVT)



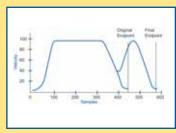
Specify discrete position, velocity and time and the controller will interpolate to create a smooth, contiguous path.

#### **Electronic Gearing**



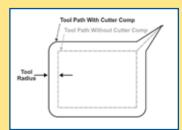
Electronically control one axis as a simple ratio or as a complex function of another axis; fire I/O in real time during a move.

#### On the Fly End-Point Modification





#### **Cutter Compensation**



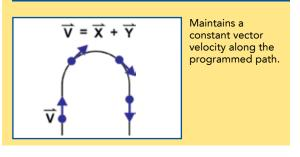
Also known as tool radius compensation, this feature automatically adjusts the path to allow for the radius of a cutting tool.

#### **Parts Rotation**



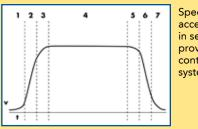
Use when a twodimensional part must be repeated in different orientations without translating the part program many times over.

#### **Velocity Profiling**



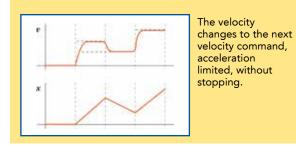
#### Seven Segment Acceleration

7777




Specify the acceleration profile in seven segments, providing precise control over system motion.

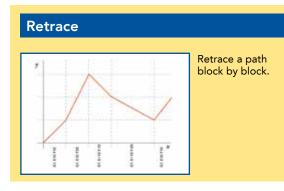
#### **Velocity Blending**



#### **Fast Position Capture**



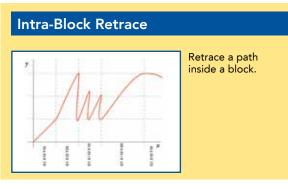
Store positions based on the transition of a digital input, allowing close correlation of axis positions to external events.

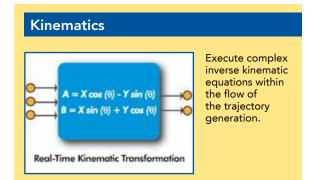


#### Gantry Mode

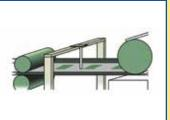


Complex gantry control is reduced to a few simple commands to handle dual motor and/or dual feedback configurations.





## High-Speed Registration



High-speed registration to trigger motion is useful in packaging and labeling.

#### **Analog Power Control**

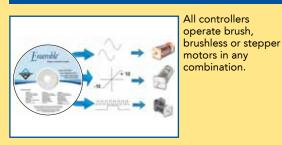


Adjust the setting of an analog output in relationship to the vector speed of two axes to permit the automatic regulation of laser power or material dispensing processes.

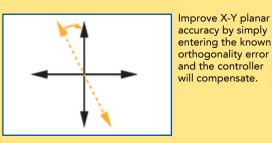
## **Standard Control Capabilities**

#### **Motor Control**

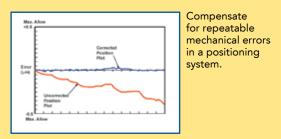
7///



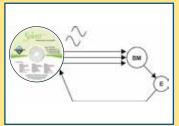
#### **Orthogonality Correction**



#### **Axis Calibration**




#### **Sinusoidal Commutation**



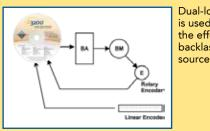
Brushless motors produce smoothest motion when sinusoidally commutated, eliminating the need for multiple transducers and reducing cabling.

#### **3D Error Correction**



Measure XYZ errors and the controller can correct the commanded position to accurately move to all locations in the 3D space.

#### Dual-Loop Control



Dual-loop control is used to eliminate the effects of backlash and other sources of error.

#### **Quadrature Encoder**



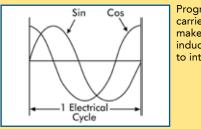
Use a standard A,B quadrature encoder, incremental or absolute.

#### Analog Feedback



For high resolution, short travel applications, linear drives accept analog inputs from analog sensors.

#### Resolver/Inductosyn



Programmable carrier frequencies make resolvers/ inductosyns easy to integrate.

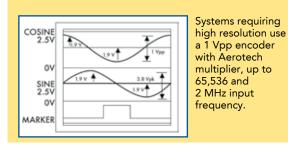
#### Laser Interferometer

7777

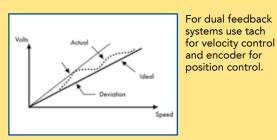


Systems requiring ultra-high resolution and feedback stability use interferometer feedback.

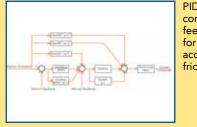
#### Encoder



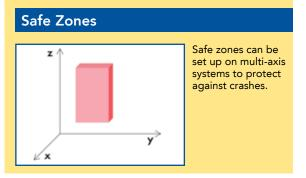
#### Tachometer

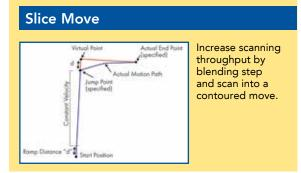


## PIDFF



PID digital control loop with feedforward for velocity, acceleration and friction.





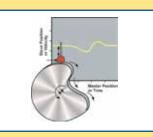
# Limits Set up hard limits and soft limits for maximum safety and flexibility.

# Spindle Control



Spindle commands use standard m-codes.

#### **CAM** Profiling



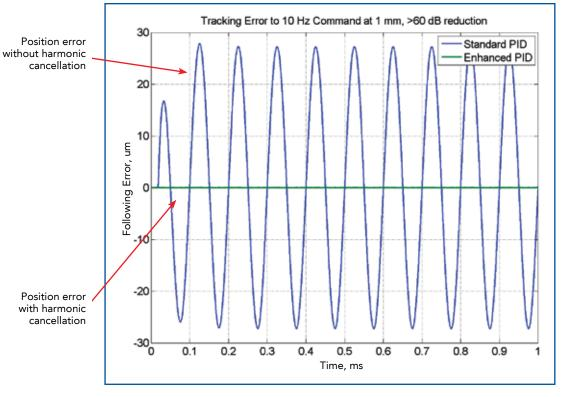
Electronically command one axis position as a function of another axis with a CAM table and fire I/O during the move.

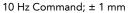
## **Reduce Position Error**

## Harmonic Cancellation

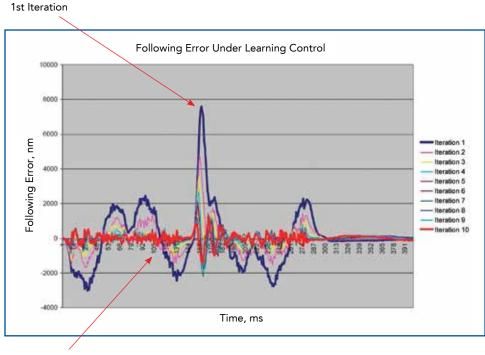
- Reduce position error on periodic trajectories
- Reject periodic disturbances
- Built-in setup wizards
- Adapts to magnitude and frequency of error source

## Continuously adapts and tracks sinusoids





- Machining
- Spindle Control
- Cogging Reduction
- EDM/ECM
- MEMS Sensor Testing
- R0 Wafer Inspection



Iterative Learning Control

- Repeating move sequences can be learned and optimized
- Reduce following error
- Increase dynamic accuracy
- Increase production rates

#### Final Iteration

7777

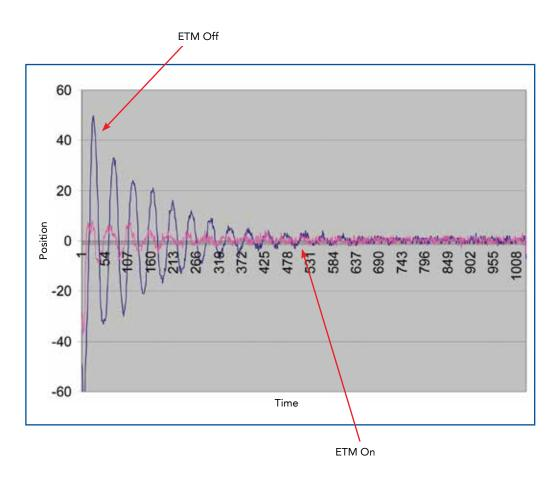
- Stencil Cutting
- Sensor Testing
- Stent Cutting
- Micromachining

## Advanced Control

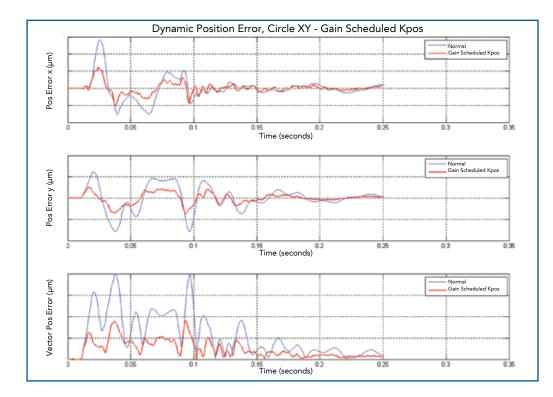
## **Improved Settling Time**

## Enhanced Throughput Module (ETM)

- Multi-axis feedforward capability
- Faster settling time
- Increase rate stability



- Pick and Place Machines
- Semiconductor Inspection
- Genome Sequencing



System automatically adjusts gain based on error motion during settling

7777

## Directional Gain Scheduling

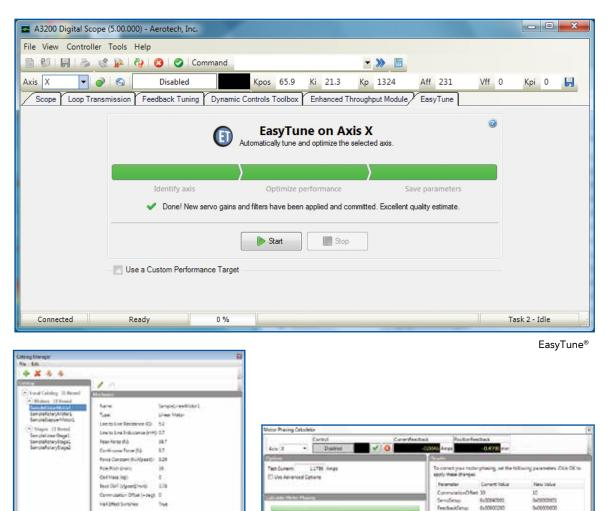
- Decrease settle time
- Increase in-position stability

## Advanced Control

## EasyTune<sup>®</sup>/EasySetup

- Automatically tune servo and piezo axes
- Hands-off! EasyTune requires no user input or controls knowledge
- Set a custom performance target

   improves throughput and
   system stability



Catalog Manager

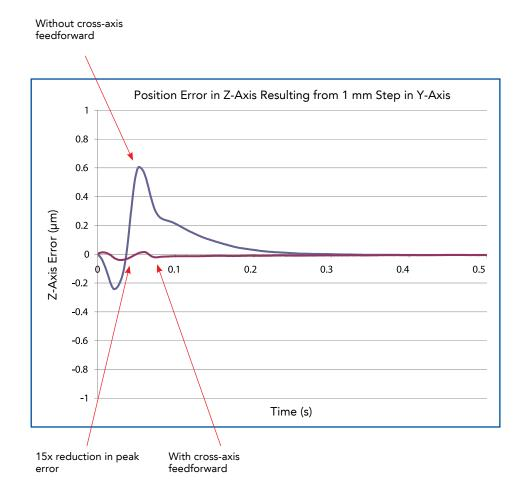
OK Cancel Apply

Considenti Start Start OK Canitri

Motor Phasing Calculator

## Reduce cross-axis position error during acceleration

1111



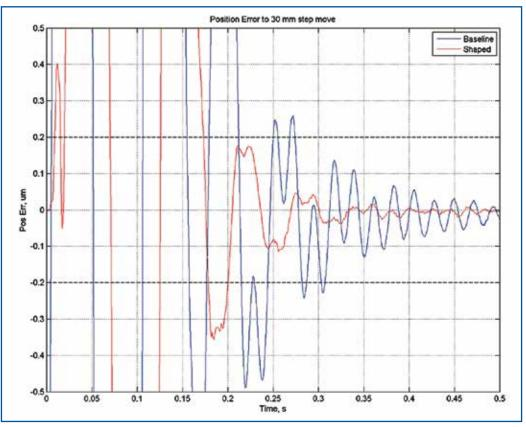
## Cross-Axis Feedforward

• Reduce position error on an axis due to acceleration of another axis

## **Reduce Vibration at the Work Point**

## **Command Shaping**

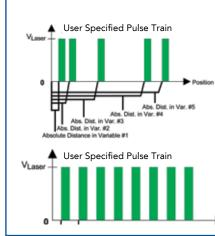
- Increase throughput
- Faster settle time at the work point
- No additional sensors required
- Reduced vibration in point-topoint moves
- Easy tuning



#### Position error at work point to 30 mm step move

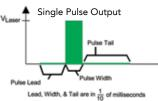
- Pick and Place Machines
- Semiconductor Inspection
- Genome Sequencing

# High Accuracy Firing Based on Actual Calibrated Encoder Counts



## Array-Based Firing

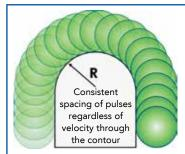
- PSO fire points are defined in an array based on calibrated position
- Pulse train specified with absolute or incremental positions
- Variable pulse width
- Specify pulse lead, pulse and pulse tail for precise energy delivery



## Position Upper Limit

#### Windowing

- Output pulses are constrained inside a user-defined window with the first pulse relative to the edge of the window
- Excellent when the processing of a part requires the axes to move beyond the part for settling or direction reversal in applications such as flat-panel manufacturing or fuel-injector drilling



Lower Limit Window Output

## **Fixed Distance Firing**

- Single- or multiple-pulse output as a function of up to 3 axes' position feedback
- Minimizes heat-affected zone in welding, cutting and drilling
- Outstanding for stent manufacturing, hermetic welding and drilling holes in turbine blades


## Position Synchronized Output (PSO)

- Increase throughput
- Higher accuracy
- 1-, 2- or 3-axis PSO
- Configurable command pulse train
- Use to trigger
  - Laser firing
  - Camera capture
  - Data acquisition
  - Nondestructive test triggering

## Advanced Control

## **Gantry Control**

- Both spars are programmed and commanded as a single axis
- Easy homing
- Marker offset for high accuracy
- Orthogonality correction



## **Gantry Modes**

- Current Synchronization
- Position Synchronization

## **Gantry Configuration**

- 2 Motors, 2 Encoders
- 2 Motors, 1 Encoder
- 1 Motor, 1 Encoder

Open architecture, PC-based robot controller for threeaxis (X/Y/Z) Delta robots. Includes a pre-configured installation of Aerotech's A3200 automation platform with robot specific programming extensions, NEMA 32 frame size motors, drives, and cables. Key system features include:





## **Delta Robot Control**

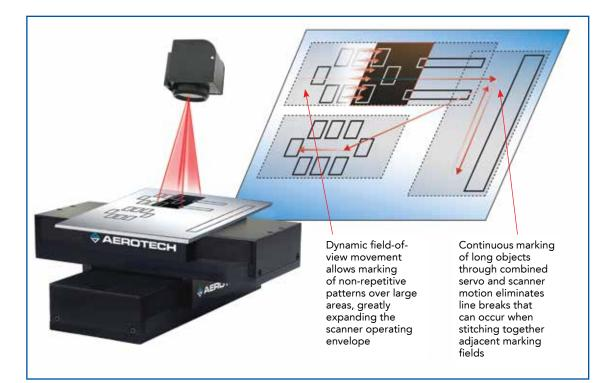
- Industrial panel-mount PC with solid-state disk drive
- Teach mode with user defined number of points
- Synchronization with moving material
- Target position command queue of user defined depth
- Real-time simultaneous display of tool and work-point coordinates
- G code and AeroBasic<sup>™</sup> motion command syntax
- Control up to 20 additional axes
- Optional IEC 61131-3 PLC interface with support for PLCopen and .NET
- Servomotor with absolute feedback device and brake
- Ndrive CP10 drives
- 5 meter long motor power and feedback cables

## Directly Synchronize Scanhead and Servo Motion for Ultimate Flexibility in Marking Applications

## Laser Marking– Nmark<sup>®</sup> CLS

(Closed-Loop Scanner)

- Expand scanner field-of-view without sacrificing effective pixel resolution
- Mark long vectors with one continuous pass
- Draw large-scale graphics without stitching multiple exposures
- Mark on a tube or other irregularly shaped object without manually repositioning
- Single programming environment for both scanner and servo axes minimizes application complexity
- Eliminate angular errors
- Scanner programmed with standard RS-274 G code
- Laser firing based on real-time scanner position





#### **Nmark AGV-HP**

- Highest accuracy scanner available attains single-digit, micron-level accuracy over the field of view
- Optical feedback technology significantly improves thermal stability
- Industry-best resolution of >24 bits when used with Aerotech's Nmark GCL controller
- Wide range of apertures and focal lengths



## **Nmark AGV-HPO**

- Highest accuracy scanner available attains single-digit, micron-level accuracy over the field of view
- Optical feedback technology significantly improves thermal stability
- Industry-best resolution of >24 bits when used with Aerotech's Nmark GCL controller
- Wide range of apertures and focal lengths, and many choices of mirror surface treatments for a variety of laser wavelengths



## **Nmark GCL**

- Closed-loop, two-axis servo drive for Aerotech's AGV series scanners
- Infinite Field of View (IFOV) seamlessly combines AGV and servo motion to expand the scanner work area
- Full servo state control with "zero-tracking error" eliminates speed-related part distortion such as necking on circles and rounding of corners
- Position-based laser firing (PSO) with windowing maintains consistent spot spacing over a wide range of operating speeds

## High-Performance Galvanometer Scanners

#### **Vector Applications**

- Cutting
- Welding
- Sealing
- Ablation
- Marking

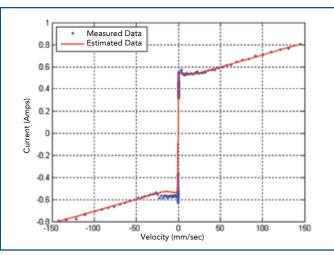
#### **Graphic Applications**

- Bar Code
- Serialization
- Engraving
- Character Scribing

## **Advanced Friction Model**

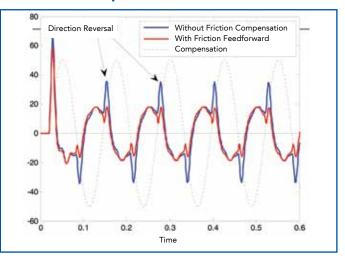
## **Friction Compensation**

- Reduced settle time
- Reduced error at direction reversals



High speed, high accelerations and minimal position error achieved with feedforward additive force


### **Friction Compensation Results**



## Fieldbus and Networking


Aerotech controllers support a multitude of industry-standard communication protocols to facilitate easy component networking, device connectivity and superior motion system performance.

Networking Type	Plant				Fieldbus				PC Connectivity			Drive I/O		
Protocol	Ethernet TCP/IP	USB	RS-232	RS-485	EtherCAT	EtherNet/ IP™	PROFIBUS	Modbus® TCP	Web Interface	FireWire®	Ethernet	USB	Analog	Digital
A3200	~		~		~		~	✓	~	~			~	~
Ensemble	1	✓	~	~		✓	1	✓	~		~	✓	~	✓
Soloist	1	✓	~	~		✓	~	✓	~		~	1	~	~
Summary	Aerotech controllers connect seamlessly to your existing corporate network or PC via these standard protocols.			Aerotech controllers support a variety of fieldbus communication protocols to fit your application.				Aerotech controllers use state- of-the-art communication standards for motion network communication to ensure a robust, high-performance system.			Aerotech drives include a standard complement of on-board analog and digital I/O, with an option for an expanded I/O board.			



Fieldbus communication protocols provide extensive options for communicating with PLCs and other components in your system.

Aerotech's motion networking architectures are truly plug-and-play, making setup quick and easy.



- 4U high, rack-mount, six-axis controller for brush, brushless, and stepper motors
- Ideal for controlling six-axis robotic systems like hexapods
- Real-time A3200 distributed control architecture allows synchronized motion on up to 32 axes
- FireWire<sup>®</sup> or ASCII command interface via TCP/IP
- Optional integrated encoder multipliers for high resolution positioning and reduced integration complexity
- Optional six-axis jog pendant
- Program in native RS-274 G-code, AeroBasic<sup>™</sup> command set, C, C++/ CLI, .NET, MATLAB<sup>®</sup>, LabVIEW<sup>®</sup>, or IEC 61131-3 (LD, FBD, ST) for the ultimate in programming flexibility

## Aerotech's HEX RC

Aerotech's HEX RC is a high-performance, 6-axis motion controller ideal for controlling robotic systems like hexapods. The HEX RC is 4U high, rack-mountable, and compatible with the Automation 3200 (A3200) motion platform. A high-performance processor provides the intense computing power needed to run up to 32 axes, perform complex, synchronized motion trajectories, manipulate I/O, and collect data at high speeds.





## Piezo Controllers







#### Ensemble QL/QLe<sup>™</sup>

The Ensemble QL/QLe<sup>™</sup> panel-mount nanopositioning piezo drive family is designed for seamless use with the Ensemble family of drives and controllers. The QL/QLe connects to any Ensemble controller network enabling coordinated motion between piezo stages and servo axes at much higher rates than other controller or drive products. This power, versatility, and affordability make the Ensemble QL/QLe drives ideal for applications ranging from the most demanding fundamental scientific research to advanced OEM machine systems.

#### Ensemble QDe<sup>™</sup>

The Ensemble QDe<sup>™</sup> is a high-performance desktop nanopositioning piezo drive designed for seamless use with the Ensemble family of drives and controllers. The QDe connects to any Ensemble controller network enabling coordinated motion between piezo stages and servo axes at much higher rates than other controller or drive products. This power and versatility make the Ensemble QDe ideal for single or multi-axis applications ranging from fundamental scientific research to advanced OEM machine systems.

## Ensemble QLAB<sup>™</sup>

The Ensemble QLAB<sup>™</sup> is a high-performance nanopositioning piezo stage controller for 1 to 4 axes of motion. The flexible controller platform allows user-configurable open-loop and closed-loop operation on a per axis basis. Simple software commands allow the user to switch between open-loop and closed-loop if an axis is configured for closedloop mode.

## **Controller Comparison Chart**

Unsure about which controller is right for your application?

777

Consult the chart to see which controller fits your needs.

Basic Functions	A3200	Ensemble	Soloist
Multi-Axis	Up to 32 axes coordinated	Up to 10 axes coordinated	Single axis
Architecture	PC-based software controller	Stand-alone	Stand-alone
Number of Tasks	32	4	4
CNC Functionality/RS-274	$\checkmark$		
Coordinated Motion	$\checkmark$	$\checkmark$	
Point-to-Point Motion	$\checkmark$	$\checkmark$	$\checkmark$
Cutter Compensation	$\checkmark$		
Multi-Block Look-Ahead	$\checkmark$		
Acceleration Limiting/Look-Ahead	$\checkmark$		
Gantry Mode	$\checkmark$	$\checkmark$	
Velocity Blending	$\checkmark$	$\checkmark$	$\checkmark$
Electronic Gearing	$\checkmark$	$\checkmark$	$\checkmark$
Electronic Cam Profiling	$\checkmark$	$\checkmark$	$\checkmark$
Arbitrary Path Generation	$\checkmark$	$\checkmark$	$\checkmark$
Jog and Offset, Jog and Return	$\checkmark$		
Velocity Profiling	$\checkmark$	$\checkmark$	$\checkmark$
Retrace (Block by Block)	$\checkmark$		
Axis Calibration	$\checkmark$	$\checkmark$	$\checkmark$
3D Error Mapping	$\checkmark$		
Sinusoidal Commutation	$\checkmark$	$\checkmark$	$\checkmark$
Analog Power Control	$\checkmark$	$\checkmark$	$\checkmark$
Servo, Stepper or DC Motor Controller	$\checkmark$	$\checkmark$	$\checkmark$
Expanded IO Available	$\checkmark$	$\checkmark$	$\checkmark$
Encoder Tuning	$\checkmark$	$\checkmark$	$\checkmark$
Dual Loop Control	$\checkmark$	$\checkmark$	$\checkmark$
PLC (IEC 61131-3)	$\checkmark$		


Advanced Functions	A3200	Ensemble	Soloist
IDE	$\checkmark$	$\checkmark$	$\checkmark$
.NET, AeroBasic™	$\checkmark$	$\checkmark$	$\checkmark$
Fast Position Capture	$\checkmark$	$\checkmark$	$\checkmark$
High-Speed Registration	$\checkmark$	$\checkmark$	$\checkmark$
On the Fly End-Point Modification	$\checkmark$	$\checkmark$	$\checkmark$
Orthogonality Correction	$\checkmark$	$\checkmark$	$\checkmark$
Parts Rotation	$\checkmark$		
Intra-Block Retrace	$\checkmark$		
Iterative Learning Control	$\checkmark$	$\checkmark$	$\checkmark$
PSO	Yes, up to 3 axes	Yes, up to 3 axes	Yes
Harmonic Cancellation	$\checkmark$	$\checkmark$	$\checkmark$
Direction Gain Scheduling	$\checkmark$	$\checkmark$	$\checkmark$
Inertial Damping	$\checkmark$	$\checkmark$	$\checkmark$
Friction Compensation	$\checkmark$		
Linear Drive Amplifiers	$\checkmark$	$\checkmark$	$\checkmark$
Machine Retrofit Hardware Available	$\checkmark$		
Galvo Integration	$\checkmark$		
Seven Segment Acceleration Profile	$\checkmark$	$\checkmark$	$\checkmark$
Slice Move	$\checkmark$		
Corner Rounding	$\checkmark$		
Coordinate Transformations	$\checkmark$	With Plug-In	
Kinematics	$\checkmark$	With Plug-In	
Loop Transmission	$\checkmark$	$\checkmark$	$\checkmark$
Advanced Diagnostics and Tuning	$\checkmark$	$\checkmark$	$\checkmark$
Auto Focus	$\checkmark$	$\checkmark$	$\checkmark$
MATLAB®	$\checkmark$		
Force Control	$\checkmark$	$\checkmark$	$\checkmark$
Soft Landing	$\checkmark$	$\checkmark$	$\checkmark$
Piezo Nanopositioners	$\checkmark$	$\checkmark$	
HexGen Hexapod	$\checkmark$		
RCP-DELTA Delta Robot	$\checkmark$		

7777

Use the Best Controller for Your Application

## Aerotech Electrical Value

- Wired and tested consoles
- Wired panels and 19-inch racks
- Integrated subsystem with PC, controls, drives, cables, power supply or transformer, line filtering, PLC motion, I/O and customer I/O
- CE/UL standards
- Comply with NFPA79 wiring standard





#### Nsys Complete Consoles

Complete consoles are available that integrate all of the electronics for your system, including the controller, drives and/ or drive racks, I/O and monitor.



## Aerotech Machine Safety Standards

1111



Safety Level	Fault Detection	Loss of Safety Function Probability	Single Fault Covered	Double Fault Covered	Input ESTOP Signal	Supply Power to Drive
Category B	None	Very High	No	No	No specific design	No specific design
Category 1	None	Very High	No	No	Simple mushroom switch	One relay
Category 2	Low	High	No	No	Simple mushroom switch	One positive guided relay with auxiliary contact for checking
Category 3	Medium	Medium	Yes	No	Dual circuit mushroom with fault detection	Two positive guided relays with cross checking
Category 4	High	Low	Yes	Yes	Dual circuit mushroom with independent fault detection	Two positive guided relays with cross checking

## Hardware Options

1111

	MP	СР	HPe	HLe	ML	Integrate	d Drive Racks	Nservo	Nstep	Nmark™	Console	QL/QLe
A3200 Drives						Npaq®, Npaq MR, or HEX RC drive chassis						1 1 1 2
Ensemble Controls	Ĩ			Ę		Ensemble Epaq, Epaq M chassis and r	N/A	N/A	N/A	N/A		
Soloist Controls							N/A	N/A	N/A	N/A	N/A	
Axes	1	1	1	1	1	1 to 8	1 to 8	2 or 4	2 or 4	3	1 to 12	
Output Type	PWM	PWM	PWM	Linear	Linear	PWM and Linear	PWM and Linear	Three-Phase ±10 V	Clock and Direction	Clock and Direction	N/A	
Peak Output Current	10 A	10-30 A	10-150 A	10-20 A	10 A	Npaq: 10-30 A Npaq MR: 10 A Hex RC: 10 A	Epaq/Epaq MR: 10 A Epaq: 10 A Ensemble LAB: 5 A Ensemble QLAB: 300 mA Ensemble QLAB: 300 mA	N/A	N/A	N/A	N/A	
DC Bus Voltage	10-80 VDC (Output)	10-320 VDC	10-320 VDC	±40-80 VDC	±40 VDC	Npaq: 10-320 VDC Npaq MR: 10-80 VDC Hex RC: 80 VDC	Epaq: 24-90 VDC; ±10-40 VDC Epaq MR: 10-80 VDC Ensemble LAB: ±24 VDC Ensemble QLAB: -30 to +150 V Ensemble QDe: -30 to +150 V	N/A	N/A	N/A	N/A	
Standard I/O	1-AI	6-DI/4-DO 1-AI/1-AO	6-DI/4-DO 1-AI/1-AO	6-DI/4-DO 1-AI/1-AO	6-DI/4-DO 1-AI/1-AO	Multiple Configurations Available	1-AI per axis	11-DI/8-DO 4-AI/2-AO	16 Assignable IO	N/A	N/A	
Optional I/O	8-DI/8-DO 1-AI/1-AO	16-DI/16-DO 1-AI/1-AO	16-DI/16-DO 4-AI/4-AO	16-DI/16-DO 4-AI/4-AO	16-DI/16-DO 1-AI/1-AO	Multiple Configurations Available	Multiple Configurations Available	Via Optional Ethernet Port	N/A	N/A	N/A	
I/O Spec	12-bit differential Al 16-bit single-ended AO			erential Al e-ended AO		Npaq or HEX RC: Four 16-bit differential AI Two 16-bit single-ended AO Npaq MR: Same as ML or MP per axis	Epaq or Epaq MR: Same as ML or MP per axis Ensemble QLAB: 4 AI, 4 AO Ensemble QDe: 1 16-bit, 1 18-bit	Two 16-bit differential Al Two 16-bit single-ended AO	N/A	N/A	N/A	
Incremental Encoder	$\checkmark$	$\checkmark$	$\checkmark$	$\checkmark$	$\checkmark$	$\checkmark$	$\checkmark$	<ul> <li>✓</li> </ul>			$\checkmark$	
Absolute Encoder		$\checkmark$	$\checkmark$	✓			✓	<ul> <li>✓</li> </ul>			$\checkmark$	
Resolver/ Inductosyn			$\checkmark$	$\checkmark$		✓		✓			$\checkmark$	
Capacitive Probes					$\checkmark$	✓						
Laser Interferometer						✓		Cara di al la cara ca				

All units capable of sinusoidal commutation, dual-loop control and drive brushless, brush, or stepper motor

# Aerotech Drive Solutions

The BA series amplifiers are Aerotech's stand-alone PWM drive for threephase AC brushless and single-phase DC brush motors. BL series amplifiers are highly reliable linear brushless servo amplifiers.



#### **BA PWM Amplifiers**

- Wide output power range from 10 A peak to 100 A peak at 320 VDC
- No transformer required; direct connection to AC line
- Capable of running brushless or single-phase DC brush motors
- Velocity, torque and dual-phase mode input command
- Accepts both encoder or tachometer feedback for velocity control
- Can be externally commutated
- UL, CE and CSA approval



#### **BL Linear Amplifier**

- Non-switching, high-performance linear operation for ultra-smooth control of brushless motors
- Totally modular design accepts 110 VAC or 220 VAC input power
- Ideal for air-bearing systems and noise-sensitive applications


## **Rotary Motors**

- Ironless/cogless design for superior motion
- Iron-core motors for high force output
- Frameless torque motors for custom machines
- Ultra-precision positioning
- Low heat generation
- Vacuum compatible options
- NEMA 17, 23, 34, 42 and IEC 142

Torque	Torque
Type:         Brushless           Continuous Torque:         0.16 - 31.6 N·m           Peak Torque:         0.48 - 94.9 N·m           Rated Speed:         2400 - 4000 rpm	Type:         Brushless, Slotless           Continuous Torque:         0.27 - 2.86 N·m           Peak Torque:         1.07 - 11.43 N·m           Rated Speed:         2000 - 4000 rpm
Torque	Torque

Full line of DC brush, brushless, servo and stepper motors to fit almost any situation.

Brushless motors feature neodymium iron boron magnets for maximum torque and acceleration in a small package.



### **Frameless Rotary Motors**

Torque		
<b>Type</b> : Continuous Torque:	<b>Frameless</b> 0.20 - 29.09 N⋅m	
Peak Torque:	0.82 - 116.37 N⋅m	
Rated Speed:	200 - 8000 rpm	

Five frameless designs for easy integration into OEM machines.

Slotless stator and high-pole-count rotor provide zero cogging for exceptional velocity control.

# Brushless Linear Servomotors — Flat and U-Channel

Force	
Type: Flat	Ty
Continuous Force: 19 - 697 N	Continuous For
Peak Force: 75 - 1507 N	Peak For

Aerotech's proprietary coil winding technology produces the highest force to volume ratios available.

Direct drive, noncontacting forcer coil eliminates backlash, windup and wear for a maintenance-free system. Force Type: U Channel Continuous Force: 14 - 1063 N Peak Force: 56 - 4252 N

Linear servomotors are ideal for:

• Robotics

• Packaging


• Actuators

• Assembly

• Tables/Stages

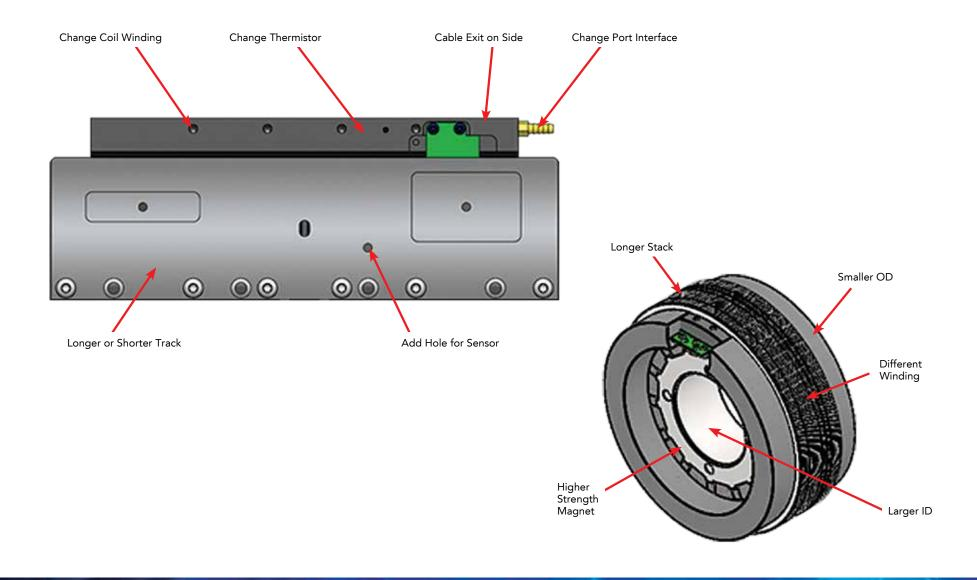
- Fiber Optics/Photonics Alignment and Positioning
- Machine Tools
- Semiconductor Equipment
- Electronic Manufacturing

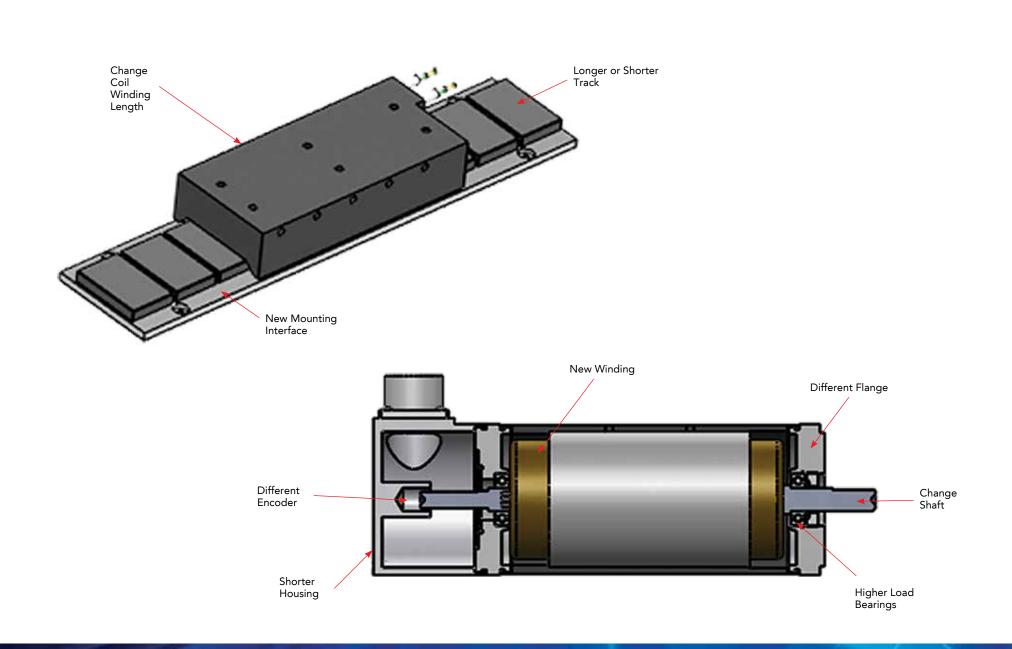




111

## We customize for you

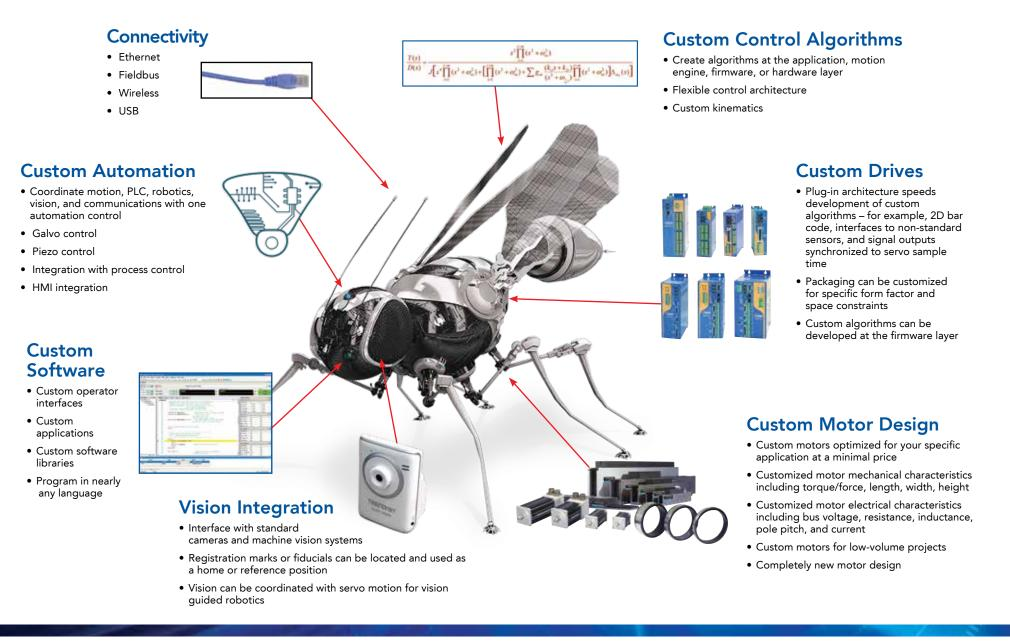




7117

# We customize for you...

### Hardware • Software • Firmware • Packaging • Motors • HMI • Electronics • I/O



# We implement with you...

### **Tuning • Parameters • Optimize Performance • HMI • Write Software**



#### Aerotech personnel will:

- Perform parameter setup and system tuning
- Setup of the Advanced Controls Toolbox to achieve the highest performance possible
- Write motion programs in AeroBasic™
- Write software (.NET, C) by applying our libraries
- Write PLC programs using Ladder, Function Block, or Structured Text
- Product customization
- Product application
- Write/configure HMIs
- Integration with process controller

#### Benefits include:

- Maximize machine
   performance
- Minimize machine development time
- Minimize cost

## **Available Accessories:**



# Markets and Industries





Aerotech controls and components have become the preferred solution for a variety of applications in a host of industries around the world.

- Laser Processing Semiconductor Processing Military and Aerospace Electronics Manufacturing Medical Device Manufacturing Test and Inspection
- Machine Tools Automotive Packaging University Research Industrial R&D Photovoltaic Manufacturing



# Aerotech Customer Applications

#### A3200

- Stencil Cutting
- Wire Bonding
- Die Bonding
- Optics Polishing
- Stent Manufacturing
- e-Beam Welding
- EDM
- Drilling and Milling
- Grinding and Polishing
- Waterjet Cutting
- Fuel Injector Drilling
- Fuel Cell Manufacturing
- Crystallography
- Target Tracking
- Beam Steering
- Pipe Thread Measurement

#### A3200 or Ensemble

- Dispensing (Printed Electronics, Material Dispensing)
- PCB Assembly (Pick and Place of SMT, Through-Hole)
- VIA Drilling
- Wafer Scribing and Singulation (Dicing)
- Die Bonding
- Resistor Trimming
- AOI/X-Ray Inspection
- Chip Testing
- Chip Packaging
- Crystallography
- Flat Panel
- Semiconductor Testing
- Semiconductor Manufacturing
- Photovoltaic Cell Manufacturing
- DNA Analysis
- Image Duplication
- Holographic Writing
- Sensor Testing
- Sensor Manufacturing

#### Ensemble

- Packaging Machines (Multi-Axis Applications)
- Web Applications
- Printing Applications
- Rollover Unit Testing
- IMU Testing
- ECM
- Marking
- Vertical Form, Fill, and Seal

#### Soloist

- EDM & ECM
- Packaging Machines (Case Erectors, Labeling Machines, Augers)
- Printing
- Gyro Testing
- Accelerometer Testing
- Optical Polishing (Spindle Axis)
- Beam Steering

Labeling

**Applications** 

• Case Erectors

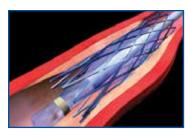
Web

## Stent and Medical Device Manufacturing

Aerotech's experience in market-specific solutions provides an edge in processes involving photonics, semiconductor processing, medical device manufacturing and laser processing. With a number of specially developed motion platforms for these industries, Aerotech provides a one-stop-shop for your motion requirements.

Controllers to Use:

• A3200



Aerotech's highly successful VascuLathe<sup>®</sup> and LaserTurn<sup>®</sup> platforms deliver maximum productivity in a compact, easy to maintain package with the lowest cost of ownership in the industry. With the A3200's PSO functionality, the throughput possible with the LaserTurn<sup>®</sup> and VascuLathe<sup>®</sup> series is unmatched.

Controllers

to Use:

• Ensemble

• A3200

# Solar Panel Scribing

Extensive application experience and a broad array of motion products make Aerotech the perfect partner for your photovoltaic (solar cell) manufacturing or testing platform. Our worldwide operation has engineered and manufactured a multitude of motion platforms for solar cell manufacturing and inspection. These platforms range from small format systems for R&D to full-size production panel processing systems.

#### • Laser Cutting

- Welding
- Wafer Dicing
- Solar Panel Scribing
- Fuel Injector Drilling
- Turbine Blade Inspection



83

# Aerotech Customer Applications

## Packaging

Line following applications including:

• Labeling, cut-to-length, fly cutting, lane diversion, rotary knife and many others.

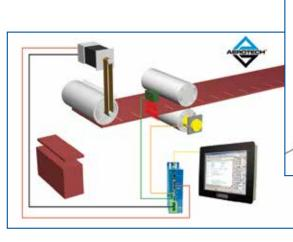
Basic features for line following:

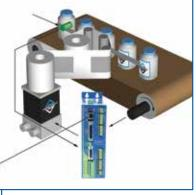
- Auxiliary encoder input for measuring line speed
- High-speed registration for measuring line position

• The relationship between line speed/ position can be an arbitrary function or simply 1-to-1

#### **Controllers to Use:**

- Soloist
- Ensemble
- A3200





## High Accuracy, Multi-Axis Inspection Systems

Real-time PVT Ethe

The A3200 controller is uniquely suited to complex inspection applications like turbine blade inspection that requires 5 axes or more of coordinated motion integrated with a sensor or camera.

#### Controllers to Use:

• A3200 with linear drives

High-speed position capture from sensor or host system



Fuel Cell

• 3D Laser

•

٠

•

•

Processing

**MRI Machines** 

Lab Automation

**Target Tracking** 

**Optical Testing** 

Manufacturing

# **Optical Mounts and Gimbals**

- Directing optics, lasers or antennas
- LOS target tracking
- Precision pointing

#### **Controllers to Use:**

- A3200
- Ensemble





# Fuel Cell Manufacturing Operations

- Laser machining the membranes (also referred to as MEAs)
- Welding the plates/membranes together
- Stacking the membranes into a cell
- Inspection of the MEAs, plates and cells


#### **Controllers to Use:**

• A3200

#### • Gyro Testing

- Reticle Inspection
- Lithography
- Wafer Defect Detection
- Thin Film Measurement
- Pick and Place

With 46 years in the business of designing and building motion systems, Aerotech has the experience and knowledge to understand the challenges and solutions of industrial and laboratory processes.



UNIDEX® 14



the science of motion control has been our business for decades.

S Series

♦ AEROTECH www.aerotech.com 87

# Worldwide Training and Support

Aerotech offers comprehensive worldwide training and customer service at customer facilities or at one of our Aerotech training centers.

## **Training Program:**

- Standard and customized courses
- Hands-on training with Aerotech controllers
- Interactive training with experienced instructors
- Comfortable, spacious facilities
- Online training modules
- Online FAQs
- At customer site or at Aerotech

## Installation and Startup (Commissioning)

Aerotech offers startup and commissioning services to minimize startup times, reduce costs and accelerate time-to-production. By combining our product knowledge with your process and application expertise, new systems and applications can be completed faster and at a reduced overall cost.

## **Engineering Support**

Aerotech provides complete engineering support for our products, including onsite support and maintenance, and remote support via phone, fax, website and/or WebEx<sup>®</sup> software. As a manufacturer staffed by engineers, we understand the unacceptability of downtime.

## Join.Me.

Aerotech can remotely support your startup, commissioning and debugging of systems over the internet.

# Aerotech is an ISO 9001 Registered Company



Aerotech U.S.A.



Aerotech Germany



Aerotech United Kingdom




Aerotech Japan

Since 1995, Aerotech's quality system has been certified to the ISO 9001 standard. The ISO 9001 standard encompasses the Aerotech organization through manufacturing.

As part of our commitment to the ISO standard, we formally survey our customers on a monthly basis which provides valuable feedback to continually improve our products and processes.

# Aerotech at a Glance

## High-Volume Manufacturing



# Worldwide Service and Support



Worldwide startup service and on-site training



Fully equipped on-site training facilities



# Technically Superior Components



90 Integrated Motion and Machine Control Solutions

## **High Performance Sub-Assemblies**



XYAB subsystem for high dynamic accuracy positioning in laser drilling and micromachining applications

HexGen high-load, ultra-precision hexapod provides unmatched



performance



Highest throughput linear motor Cartesian gantry systems

# **Best-in-Class Subsystems**





# **Comprehensive Technical Support Services**



Custom software application support

3D models to facilitate faster and more accurate system layout





Advanced analytical techniques for optimization of system geometry

# Aerotech Worldwide

