## ANT95L Single-Axis Linear Direct-Drive Nanopositioning Stages

Nanometer-level performance in a large travel format

High resolution (1 nm), repeatability (75 nm), and accuracy (250 nm)

In-position stability of <1 nm

Anti-creep crossed-roller bearings

High dynamic performance

# nano Motion Technology



### Introduction

Aerotech's ANT95 series stages are the world's first nanometer-level positioning systems with greater than 25 mm travel. The ANT95L and ANT95L-PLUS crossed-roller stages are the best-in-class in combining speed, accuracy, resolution, repeatability, reliability, and size, and are offered in two accuracy grades. As an evolution of the ANT stage family, these linear stages exhibit enhanced motion performance over Aerotech's first generation ANT series. Product improvements such as 5 g acceleration, 500 mm/s velocity, enhanced load capacity, and standardized, universal base mounting patterns allow the use of this flexible stage family in an even wider range of configurations than its predecessors.

### Noncontact Direct-Drive

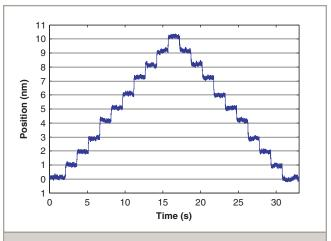
All of the original ANT series' direct-drive advantages have been preserved in the ANT95-L family. Only noncontact direct-drive technology offers the robust, accurate, and highspeed positioning necessary for mass production of precision devices. ANT95-L stages utilize advanced direct-drive technology pioneered by Aerotech to achieve the highest level of positioning performance. This direct-drive technology is high-performance, non-cogging, noncontact, high-speed, high-resolution, and high-accuracy. This unique drive and bearing combination, packaged in an extremely small-profile and footprint, offers tangible advantages in many applications such as high-precision positioning, disk-drive fabrication, fiber alignment, optical delay element actuation, sensor testing, and scanning processes that demand smooth and precise motion.

### Flexible System Design

The ANT95L family has universal mounting and tabletop patterns that allow for easy system integration. Two, three, or more axes can be easily combined for flexible system designs and multi-axis configurations.

### **System Characteristics**

Outstanding accuracy, position repeatability, and in-position stability require high system resolution. The ANT95-L stage's industry-leading 1 nm minimum incremental step size provides this high level of performance. Aerotech's direct-drive technology has no hysteresis or backlash, enabling accurate and repeatable nanometer-scale motion.



ANT95L 1 nm step plot. Best-in-class resolution and exceptional inposition stability for large travel stages.

### **ANT95-L Series SPECIFICATIONS**

Mechanical Sp	ecifications	ANT95L-025	ANT95L-050
Travel		25 mm	50 mm
A(1)	Base Performance	±2.5 μm (±100 μin)	±2.5 μm (±100 μin)
Accuracy <sup>(1)</sup>	Plus Performance	±250 nm (±10 μin)	±250 nm (±10 μin)
Resolution (Minimum Incremental Motion)		1 nm (0.04 µin)	1 nm (0.04 µin)
Repeatability	Base Performance	±100 nm (±4 μin)	±100 nm (±4 μin)
(Bidirectional) <sup>(1)</sup>	Plus Performance	±75 nm (±3 μin)	±75 nm (±3 μin)
Repeatability (Unidirectional) <sup>(1)</sup>		±25 nm (±1 μin)	±25 nm (±1 μin)
Straightness <sup>(1)</sup>		±1.0 μm (±40 μin)	±1.0 μm (±40 μin)
Flatness <sup>(1)</sup>		±1.0 μm (±40 μin)	±1.0 μm (±40 μin)
Pitch		10 arc sec	10 arc sec
Roll		10 arc sec	10 arc sec
Yaw		5 arc sec	5 arc sec
Maximum Speed		500 mm/s (20 in/s)	500 mm/s (20 in/s)
Maximum Acceleration	on	5 g - 50 m/s² (No Load)	4 g - 40 m/s <sup>2</sup> (No Load)
Speed Stability		See graph for typical performance	
Settling Time		See graph for ty	pical performance
In-Position Stability <sup>(2)</sup>		<1 nm (<0.04 μin)	<1 nm (<0.04 µin)
Maximum Force (Cor	itinuous)	7.75 N	9.5 N
	Horizontal	5.0 kg (11 lb)	7.0 kg (15.4 lb)
Load Capacity <sup>(3)</sup>	Side	5.0 kg (11 lb)	5.0 kg (11 lb)
Moving Mass		0.46 kg (1.0 lb)	0.52 kg (1.4 lb)
Stage Mass		0.8 kg (1.8 lb)	1.2 kg (2.7 lb)
Material		Aluminum Body/Black Hardcoat Finish	
MTBF (Mean Time Between Failure)		30,000	) Hours
Notes:		00,000	

Notes:

Notes: 1. Certified with each stage. 2. In-Position Jitter listing is 3d]value. 3. Axis orientation for on-axis loading is listed. 4. Specifications are for single-axis systems measured 25 mm above the tabletop. Performance of multi-axis systems is payload and workpoint dependent. Consult factory for multi-axis or non-standard applications.

5. -PLUS requires the use of an Aerotech controller.

Mechanical Spe	cifications	ANT95L-075	ANT95L-100	
Travel		75 mm	100 mm	
Accuracy <sup>(1)</sup>	Base Performance	±4.0 μm (±160 μin)	±5.0 μm (±200 μin)	
	Plus Performance	±275 nm (±11 μin)	±275 nm (±11 μin)	
Resolution (Minimum Incremental Motion)		1 nm (0.04 µin)	1 nm (0.04 µin)	
Repeatability	Base Performance	±100 nm (±4 μin)	±100 nm (±4 μin)	
(Bidirectional) <sup>(1)</sup>	Plus Performance	±75 nm (±3 μin)	±75 nm (±3 μin)	
Repeatability (Unidirectional) <sup>(1)</sup>		±25 nm (±1 μin)	±25 nm (±1 μin)	
Straightness <sup>(1)</sup>		±2.0 μm (±80 μin)	±2.5 μm (±100 μin)	
Flatness <sup>(1)</sup>		±2.0 μm (±80 μin)	±2.5 μm (±100 μin)	
Pitch		10 arc sec	10 arc sec	
Roll		10 arc sec	10 arc sec	
Yaw		5 arc sec	5 arc sec	
Maximum Speed		500 mm/s (20 in/s)	500 mm/s (20 in/s)	
Maximum Acceleratio	n	3 g - 30 m/s² (No Load)	3 g - 30 m/s² (No Load)	
Speed Stability		See graph for typical performance		
Settling Time		See graph for ty	pical performance	
In-Position Stability <sup>(2)</sup>		<1 nm (<0.04 μin)	<1 nm (<0.04 μin)	
Maximum Force (Cont	tinuous)	9.5 N	12.9 N	
Load Capacity <sup>(3)</sup>	Horizontal	7.0 kg (15.4 lb)	7.0 kg (15.4 lb)	
	Side	5.0 kg (11 lb)	5.0 kg (11 lb)	
Moving Mass		0.72 kg (1.6 lb)	0.91 kg (2.0 lb)	
Stage Mass		1.64 kg (3.6 lb)	2.1 kg (4.6 lb)	
Material		Aluminum Body/Black Hardcoat Finish		
MTBF (Mean Time Between Failure)		30,000	Hours	
Notes:				

Certified with each stage.
In-Position Jitter listing is 3d value.
Axis orientation for on-axis loading is listed.

4. Specifications are for single-axis systems measured 25 mm above the tabletop. Performance of multi-axis systems is payload and workpoint dependent. Consult factory for multi-axis or non-standard applications. 5. -PLUS requires the use of an Aerotech controller.

### **ANT95L Series SPECIFICATIONS**

<b>Electrical Specifications</b>	ANT95L
Drive System	Brushless Linear Servomotor
Feedback	Noncontact Linear Encoder
Maximum Bus Voltage	±40 VDC
Limit Switches	5 V, Normally Closed
Home Switch	Near Center

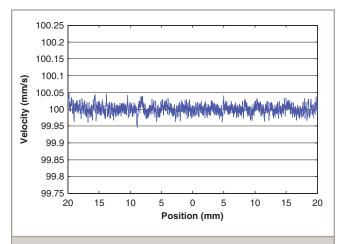
<b>Recommended Controller</b>		ANT95L
Multi-Axis	A3200	Npaq-MXR Npaq MR-MXH Ndrive ML-MXH
Multi-Axis	Ensemble	Epaq-MXH Epaq MR-MXH Ensemble ML-MXH
Single Axis	Soloist	Soloist ML-MXH

Notes: 1. Linear amplifiers are required to achieve the listed specifications. Other options are available.

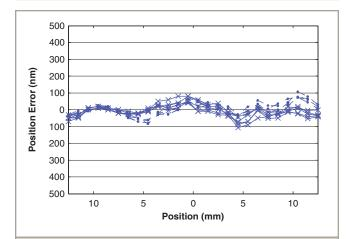
Note: To ensure the achievement and repeatability of specifications over an extended period of time, environmental temperature must be controlled to within 0.25°C/24 hours. If this is not possible, alternate products are available. Please consult Aerotech Application Engineering for more information.

# NANO Technology ANT95L Series

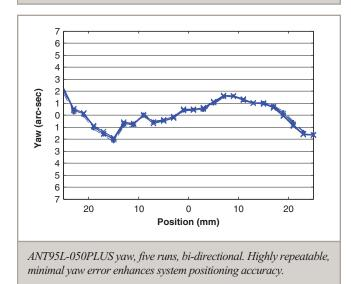
### ANT95L/ANT95L-PLUS Series PERFORMANCE

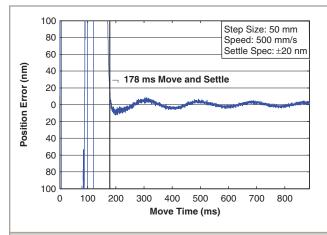


ANT95L-050PLUS velocity performance at 100 mm/s and 1 kg payload. Excellent speed stability is another feature of the ANT series stages.

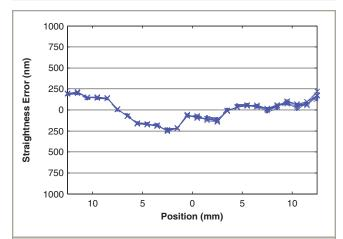


ANT95L-025PLUS accuracy and repeatability. This multiple test run over an extended period of time shows the high level of system accuracy and repeatability.

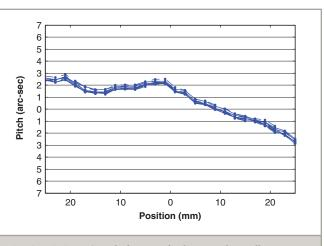




ANT95L-050PLUS step and settle performance at full travel and 1 kg payload. Outstanding settling time enhances throughput of most applications.

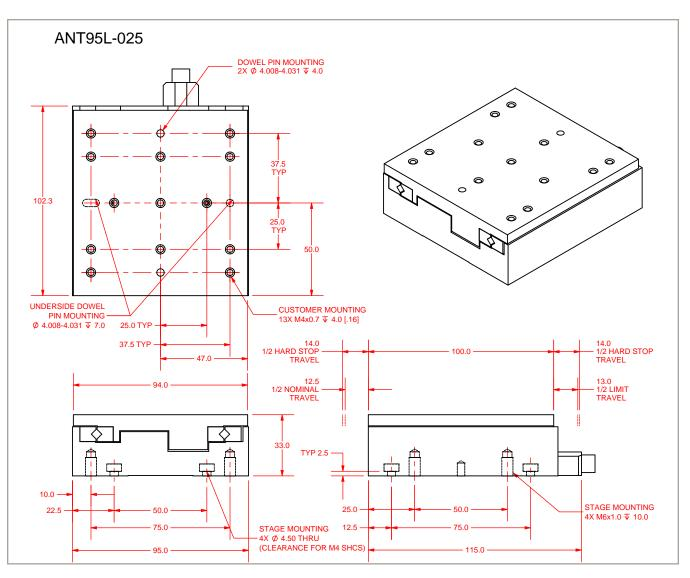


ANT95L-025PLUS straightness error, five runs, bi-directional. Exceptional and highly repeatable – five times more accurate than the stated specification.

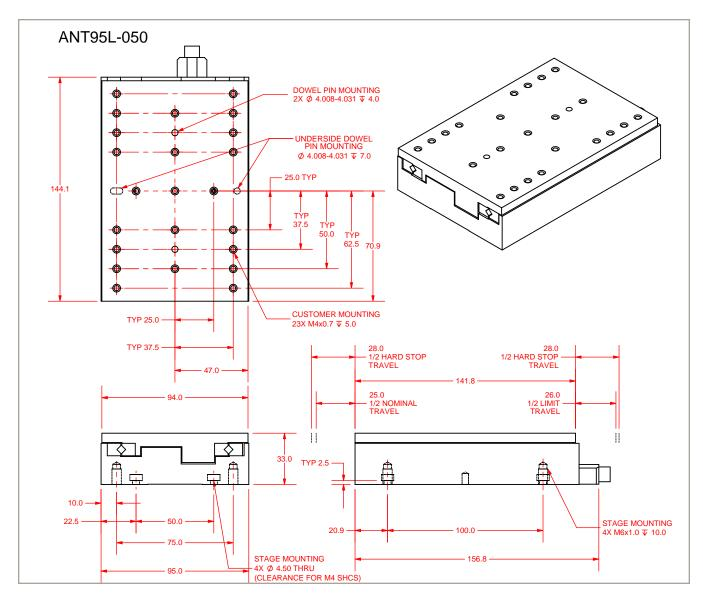


ANT95L-050PLUS pitch, five runs, bi-directional. Excellent repeatability/accuracy contribute to improved processing.

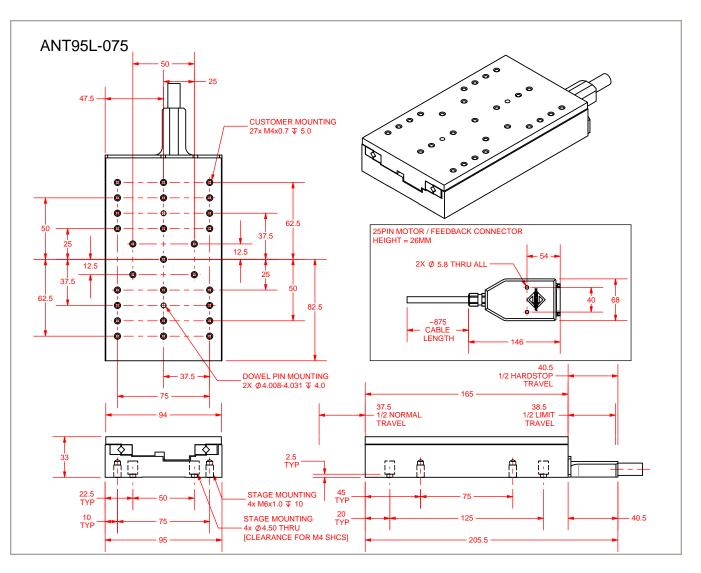
### ANT95L-025 DIMENSIONS



### ANT95L-050 DIMENSIONS

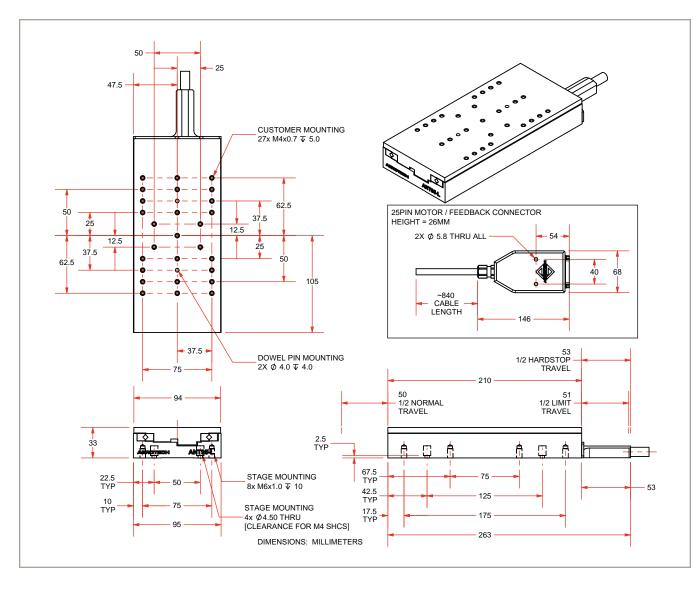


### ANT95L-075 DIMENSIONS

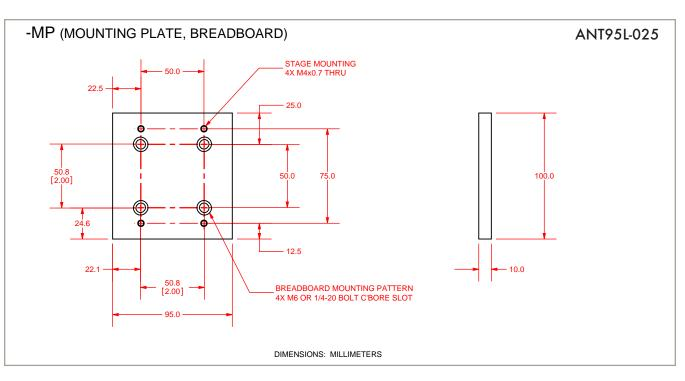


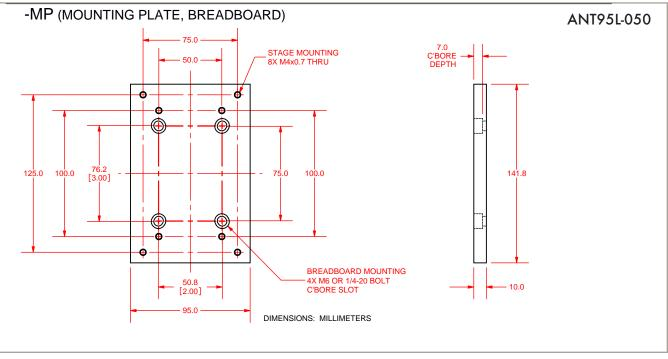
www.aerotech.com

### ANT95L-100 DIMENSIONS



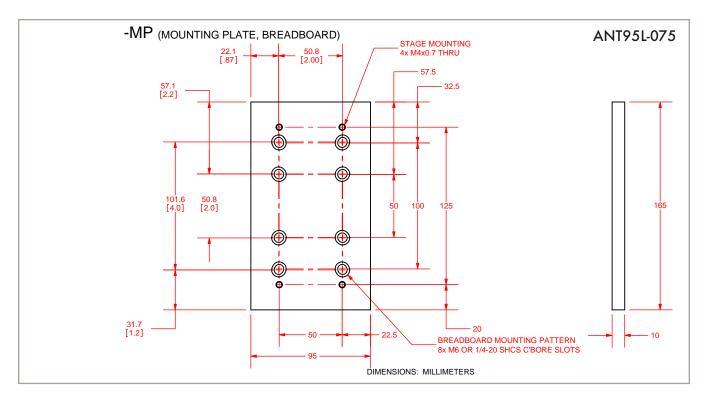
### ANT95L-025L/ANT95L-050 Mounting Plate DIMENSIONS

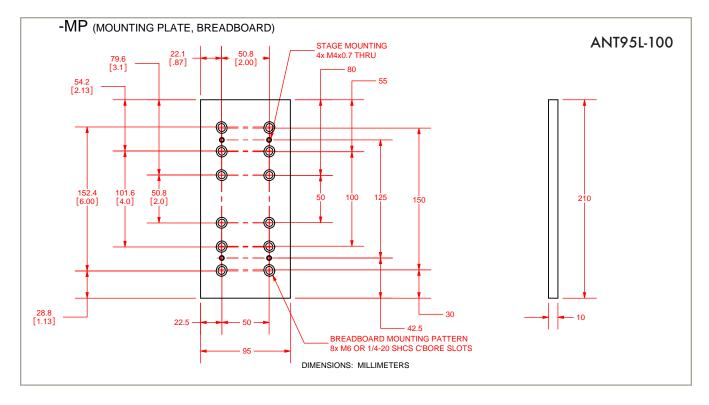




www.aerotech.com

### ANT95L-75/ANT95L-100 Mounting Plate DIMENSIONS





www.aerotech.com

### ANT95L Single-Axis Linear Direct-Drive Nanopositioning Stage Series ORDERING INFORMATION

-025	25 mm travel	
-050	50 mm travel	
-075	75 mm travel	
-100	100 mm travel	

mooning i ie	in the field of phone in the field of the fi		
-MP	Mounting plate		
Performance	Grade (Required)		
-PL1	Base performance		
-PL2	High-accuracy performance, PLUS		

### Integration (Required)

Aerotech offers both standard and custom integration services to help you get your system fully operational as quickly as possible. The following standard integration options are available for this system. Please consult Aerotech if you are unsure what level of integration is required, or if you desire custom integration support with your system.

-TAS	<b>Integration - Test as system</b> Testing, integration, and documentation of a group of components as a complete system that will be used together (ex: drive, controller, and stage). This includes parameter file generation, system tuning, and documentation of the system configuration.
-TAC	Integration - Test as components Testing and integration of individual items as discrete components that ship together. This is typically used for spare parts, replacement parts, or items that will not be used together. These components may or may not be part of a larger system.