EC0165SL Series

Mechanical Bearing, Ball Screw Stage

High-performance in a cost-effective, economic package

Rugged mechanical design

Available with servomotor or stepping motor

Nine models with travels from 50 mm to 600 mm

Vacuum and cleanroom versions available

The ECO165SL is part of the ECO linear stage family, building upon Aerotech's long tradition of producing low total cost of ownership motion designs. Excellent positioning specifications, high stiffness, and a variety of options and features combined with economic pricing make the ECO165SL stage ideal for medium-performance production applications requiring ball-screw stage actuation.

Quality Mechanical Construction

A long-life recirculating linear guide bearing system and quality construction make the ECO165SL an attractive solution for applications where up-time is critical. Unlike low-cost competitive motion stages, the ECO165SL can be integrated into complex machines with the assurance it will perform at a high level and outlast other machine components.

Stepper Motor Option

For cost-sensitive applications, the ECO165SL series includes several NEMA 23 stepper motor options. With the ability to run on standard wall voltages, the ECO165SL provides plug-and-play capability with a minimal amount of supporting electrical equipment.

Design and Integration Flexibility

The ECO165SL is designed with many standard features and options that make the design adaptable to specific applications. It is available in nine different models with travels ranging from 50 mm to 600 mm and speeds up to 300 mm/s.



The base mounting holes are accessible from the outside of the stage for easy mounting. Standard mounting holes for both English and metric optical tables are present in all travels. Each stage also mounts to another ECO165SL or ECO225SL for easy integration of multi-axis systems.

Optional tabletops are available with either English or metric mounting patterns. A third tabletop option features hole patterns to allow the direct attachment of several types of Aerotech rotary stages.

Aerotech BM or BMS series brushless servomotors are available with a variety of encoder options providing net resolutions ranging from 0.5 µm down to sub-nm. A holding brake can be added to the motor for vertical applications. A motor fold-back kit is available for spaceconstrained applications to reduce the overall stage length.

The ECO165SL stage series offers many options to fit the exact requirements of numerous applications. Its flexible, cost-effective design easily makes it one of the best value linear ball-screw stage series available today.

EC0165SL Series SPECIFICATIONS

Mechanical Specifications		ECO165SL								
Travel		50	100	150	200	250	300	400	500	600
Accuracy ⁽¹⁾	Standard	±18 µm	±23 μm	±27 μm	±30 µm	±34 µm	±38 µm	±43 µm	±45 μm	±48 μm
Accuracy	Calibrated	±5 µm	±5 μm	±5 µm	±5.5 µm	±5.5 µm	±5.5 µm	±6 μm	±6 μm	±7 μm
Resolution (Min. Ir	ncremental Motion)	0.2 μm ₍₂₎ , 0.75 μm ₍₃₎								
Bidirectional Repe	atability ⁽¹⁾	±4 μm	±4 μm	±4 μm	±4.5 μm	±4.5 µm	±4.5 µm	±5 μm	±5 μm	±5 µm
Straightness ⁽¹⁾		±2 μm	±3 µm	±4 µm	±5 µm	±6 μm	±7 μm	±9 μm	±11 μm	±13 µm
Flatness ⁽¹⁾		±2 μm	±3 µm	±4 µm	±5 µm	±6 μm	±7 μm	±9 μm	±11 µm	±13 μm
Pitch		35 μrad (7.2 arc sec)	40 µrad (8.3 arc sec)	40 μrad (8.3 arc sec)	50 µrad (10.3 arc sec)	60 µrad (12.4 arc sec)	65 µrad (13.4 arc sec)	80 µrad (16.5 arc sec)	95 µrad (19.6 arc sec)	110 µrad (22.7 arc sec)
Roll		35 μrad (7.2 arc sec)	40 µrad (8.3 arc sec)	40 μrad (8.3 arc sec)	50 µrad (10.3 arc sec)	60 µrad (12.4 arc sec)	65 µrad (13.4 arc sec)	80 µrad (16.5 arc sec)	95 µrad (19.6 arc sec)	110 µrad (22.7 arc sec)
Yaw		35 μrad (7.2 arc sec)	40 µrad (8.3 arc sec)	40 μrad (8.3 arc sec)	50 µrad (10.3 arc sec)	60 µrad (12.4 arc sec)	65 µrad (13.4 arc sec)	80 µrad (16.5 arc sec)	95 µrad (19.6 arc sec)	110 µrad (22.7 arc sec)
Maximum Speed(4)		300 mm/s								
Maximum Accelera	ation ⁽⁴⁾	Function of motor, amplifier selection, payload, and maximum axial load								
Horizontal 45 kg										
Load Capacity ⁽⁴⁾	Vertical (Axial)	25 kg								
Side		45 kg								
Moving Mass (w/tabletop)		2.8 kg								
Stage Mass (no mo	otor)	5.4 kg	5.8 kg	6.3 kg	6.8 kg	7.3 kg	7.8 kg	8.7 kg	9.7 kg	10.6 kg
Material		Anodized Aluminum								
MTBF (Mean Time Between Failure)		20,000 Hours								

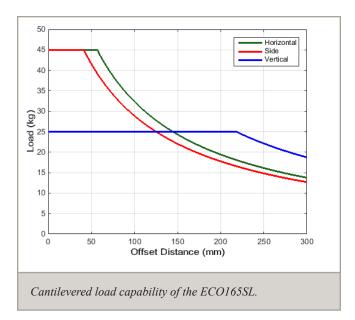
- Notes:

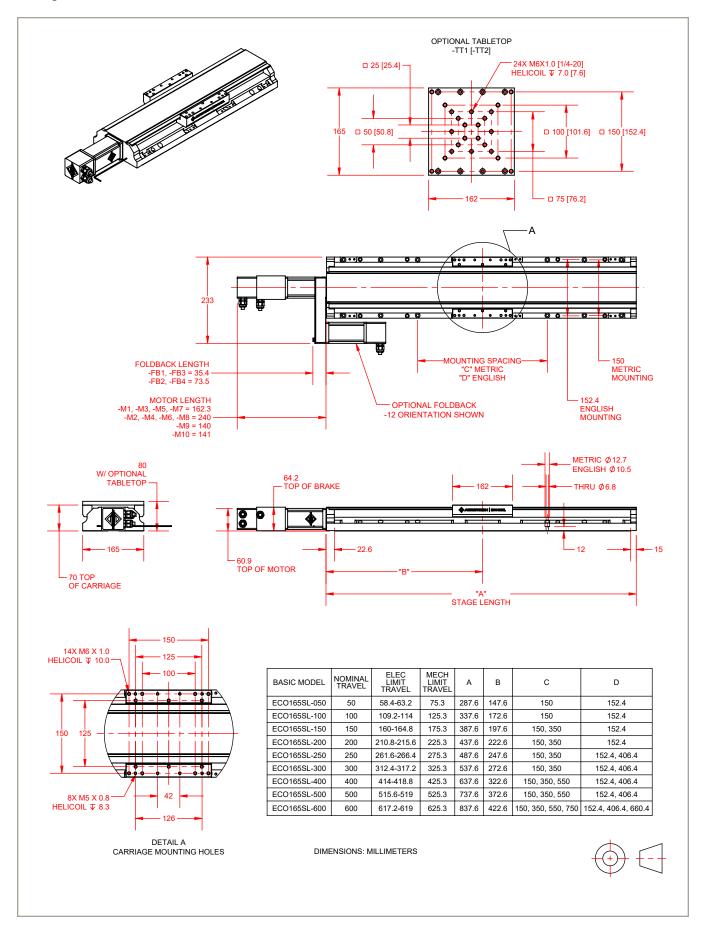
 1. Certified with -PL1 option
 2. Achieved with Aerotech rotary motor with amplified sine encoder
 3. Achieved with Aerotech rotary motor with 2500 cnts/rev digital encoder
 4. Requires the selection of an appropriate amplifier with sufficient voltage and current
 5. Axis-orientation for on-axis loading is listed
 6. Specifications are for single-axis systems measured 25 mm above the tabletop. Performance of multi-axis systems is payload and workpoint dependent. Contact factory for multi-axis applications
 7. Specifications listed are non-foldback kit options. Contact factory for specifications when a foldback kit (-FBx) is used

Electrical Specifications	
Drive System	Brushless Rotary Servomotor or Stepper Motor
Feedback	Incremental - 1000 lines/rev (-AS) and 2500 lines/rev (TTL)
Maximum Bus Voltage	340 VDC
Limit Switches	5 V, Normally-Closed

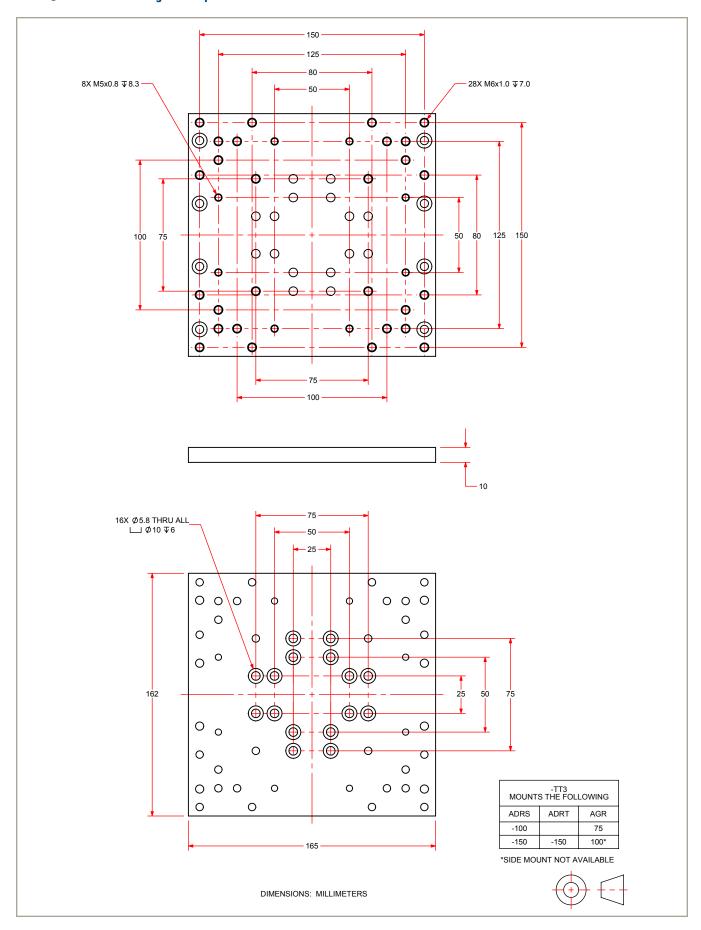
Recommended Controller		
M. Id. A. C.	A3200 Ndrive HLe/Ndrive CP/Ndrive HPe/Npaq	
Multi-Axis	Ensemble	Ensemble HLe/Ensemble CP/Ensemble HPe
Single Axis	Soloist	Soloist CP/Soloist HPe

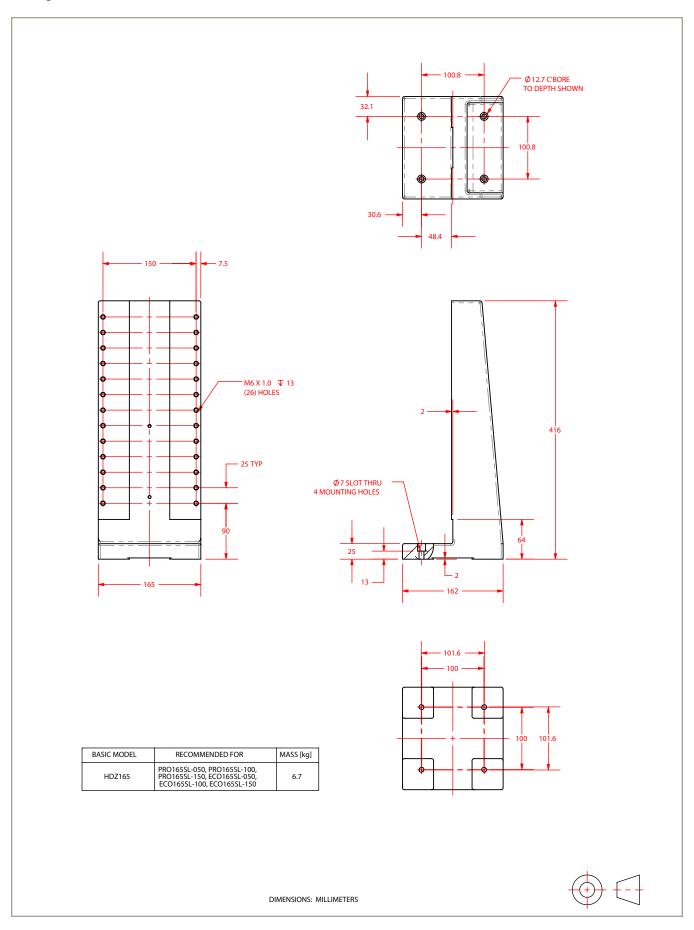
EC0165SL Series SPECIFICATIONS





EC0165SL Series Accessory Tabletop DIMENSIONS





EC0165SL Series ORDERING INFORMATION

EC0165SL Series Linear, Ball-Screw Stage

-050	50 mm travel stage
-100	100 mm travel stage
-150	150 mm travel stage
-200	200 mm travel stage

-250 250 mm travel stage -300 300 mm travel stage -400 400 mm travel stage

-500 500 mm travel stage -600 600 mm travel stage

Tabletop (Optional)

Travel (Required)

-TT1	Tabletop with metric dimension mounting
-TT2	Tabletop with English dimension mounting
-TT3	Accessory tabletop with mounting for select rotary stages

Motor (Optional)

-M1	BMS100 brushless servomotor and 2500-line TTL encoder
-M2	BMS100 brushless servomotor, 2500-line TTL encoder, and brake
-M3	BMS100 brushless servomotor and 1000-line 1 Vpp encoder
-M4	BMS100 brushless servomotor, 1000-line 1 Vpp encoder, and brake
-M5	BM130 brushless servomotor and 2500-line TTL encoder
-M6	BM130 brushless servomotor, 2500-line TTL encoder, and brake
-M7	BM130 brushless servomotor and 1000-line 1 Vpp encoder
-M8	BM130 brushless servomotor, 1000-line 1 Vpp encoder, and brake
-M9	SM100 high voltage stepper motor
-M10	SM100 high voltage stepper motor and brake

Foldback Kit (Optional)

-FB1	Foldback kit for 0.250 inch diameter shaft NEMA 23 motor
-FB2	Foldback kit with brake for 0.250 inch diameter shaft NEMA 23 motor
-FB3	Foldback kit for 0.375 inch diameter shaft NEMA 23 motor
-FB4	Foldback kit with brake for 0.375 inch diameter shaft NEMA 23 motor

Motor Orientation (Optional)

-2	Bottom cable exit, optional orientation
-3	Left-side cable exit, standard orientation
-4	Top cable exit, optional orientation
-5	Right-side cable exit, optional orientation
-8	Right-side foldback, standard orientation
-12	Left-side foldback, optional orientation

Limits (Required)

-LI1	Normally-closed limit switches; 5 VDC with 9-Pin D connector
-LI2	Normally-open limit switches; 5 VDC with 9-Pin D connector

Coupling (Optional)

-CP1	Coupling for 0.250 inch diameter shaft
-CP2	Coupling for 0.375 inch diameter shaft
-CP2	

Lifting Hardware (Optional)

Lifting hardware

Note: Lifting option only available on travels 400 mm and greater. Lifting should never be ordered on the upper-axis of an XY set (only order on lower-axis).

ECO165SL Series ORDERING INFORMATION

Metrology (Required)

-PL0 No metrology performance plots

-PL1 Metrology, uncalibrated with performance plots -PL2 Metrology, calibrated (HALAR) with performance plots

Integration (Required)

Aerotech offers both standard and custom integration services to help you get your system fully operational as quickly as possible. The following standard integration options are available for this system. Please consult Aerotech if you are unsure what level of integration is required, or if you desire custom integration support with your system.

-TAS Integration - Test as system

> Testing, integration, and documentation of a group of components as a complete system that will be used together (ex: drive, controller, and stage). This includes parameter file generation, system

tuning, and documentation of the system configuration.

-TAC Integration - Test as components

> Testing and integration of individual items as discrete components that ship together. This is typically used for spare parts, replacement parts, or items that will not be used together. These

components may or may not be part of a larger system.

Accessories (To Be Ordered As Separate Line Item)

ALIGN-NPA Non-precision XY assembly ALIGN-NPAZ Non-precision XZ or YZ assembly

ALIGN-PA10 XY assembly; 10 arc sec orthogonality. Alignment to within 7 microns orthogonality for short

travel stages.

ALIGN-PA10Z XZ or YZ assembly with L-bracket; 10 arc second orthogonality. Alignment to within 10 microns

orthogonality for short travel stages.

ALIGN-PA5 XY assembly; 5 arc sec orthogonality. Alignment to within 3 microns orthogonality for short travel

ALIGN-PA5Z XZ or YZ assembly with L-bracket; 5 arc second orthogonality. Alignment to within 5 microns

orthogonality for short travel stages.

HDZ165 Right angle L-bracket for ECO165SL-050, ECO165SL-100, and ECO165SL-150 only.

Note: HDZ165 bracket requires -TT1 or -TT2 option to mount to ECO165SL.